

# Mobile WiMAX Network Architecture Max Riegel, 2006-09-25



## Outline

#### □ Relation IEEE802.16 - WiMAX

#### **Tenets for the Mobile WiMAX network**

#### **The Mobile WiMAX network reference model**

- extended applications
- Iogical vs. physical model

### □ASN profiles

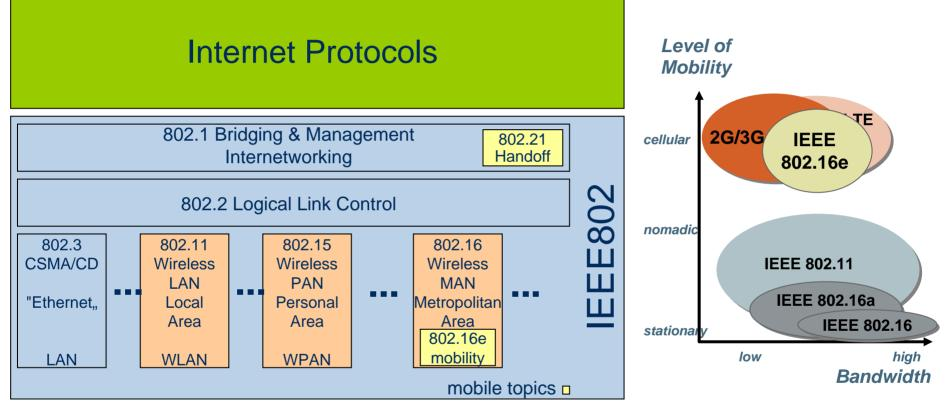
Dobility in WiMAX

© Siemens Mobile WiMAX Network Architecture (Max Riegel) 2006-09-25 Page 2

## **Relation IEEE802.16 - WiMAX**




## **Wireless Mobility in IEEE802**



IEEE802 provides specifications for Local and Metropolean Networks
Wireless topics: WPAN (802.15), WLAN (802.11), WMAN (802.16)
IEEE802.16e provides cellular support including full mobility
IEEE802 has become the leading 'radio' standardization organization
e.g. MMR (802.16j), Cognitive Radio (802.22)
© Siemens Mobile WiMAX Network Architecture (Max Riegel) 2006-09-25 Page 4

## IEEE 802.16 – 2004: 'One standard fits all'



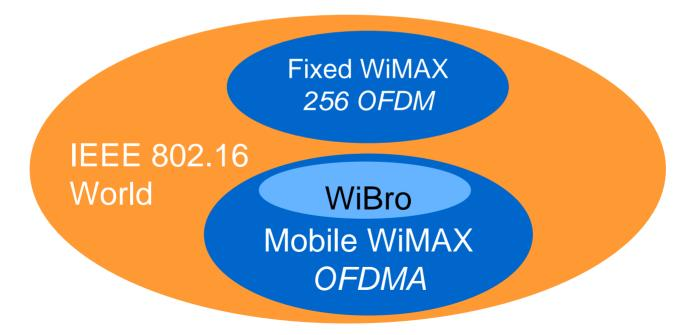


Feeding	FWA	Cellular
December 2001	January 2003	June '04/Mobility '05
10 - 66 GHz	< 11 GHz	< 6 GHz
Line of Sight Only	Non Line of Sight	Non Line of Sight
32 – 134 Mbps in 28MHz channel bandwidth	Up to 75 Mbps in 20MHz channel bandwidth	Up to 15 Mbps in 5MHz channel bandwidth
Single Carrier QPSK, 16QAM, 64QAM	OFDM 256 sub-carriers QPSK, 16QAM, 64QAM	1x Scalable OFDMA QPSK, 16QAM, 64QAM
Fixed	Fixed	Portable Mobile (up to 120 km/h)
20, 25 and 28 MHz	Scalable 1.5 to 20 MHz	Scalable 1,25 to 20 MHz
2-5 km	7 to 10 km Max range 50 km	1-5 km
- -	December 200110 - 66 GHzLine of Sight Only32 - 134 Mbps in 28MHz channel bandwidthSingle Carrier QPSK, 16QAM, 64QAMFixed20, 25 and 28 MHz	December 2001January 200310 - 66 GHz<11 GHz

## WiMAX and IEEE 802.16

#### □ WiMAX is a subset of IEEE 802.16

- No new features can be added
- Mandatory features in 802.16 are mandatory in WiMAX, if included
- Optional features in 802.16 may be optional, mandatory or not included





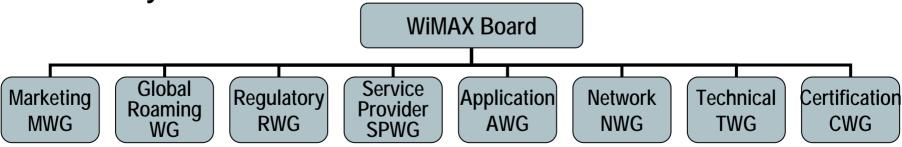
# Worldwide Interoperability

The purpose of WiMAX is to promote deployment of broadband wireless access networks by using a global standard and certifying interoperability of products and technologies.

- Support IEEE 802.16 standard
- Propose and promote access profiles for their IEEE 802.16 standard
- Certify interoperability levels both in network and the cell
- Achieve global acceptance
- Promote use of broadband wireless access overall

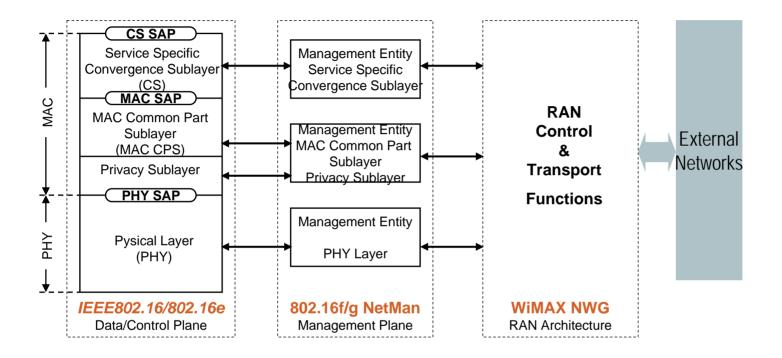
**WiMAX Forum grew up to more than 370 members within 2 years** 

### Chaired by Intel



SIEMENS

## **Relation between IEEE802.16 and WiMAX NWG**



□ IEEE802.16-2004 & 802.16e define only data and control plane

Management plane functions are added by 802.16f & g (NETMAN)

□ IEEE P802.16 does not deal with functions usually provided by the RAN

# The standardization of these missing parts of a portable/mobile WiMAX access network is the scope of the WiMAX NWG.

SIEMENS

# The roots of the 'WiMAX Network WG': WiMAX E2EARCH WG (MINA)

- Founded by Intel in June 2004 for development of an end-to-end industry specification for WiMAX portable and mobile wireless broadband systems
  - Address interfaces, RAN infrastructure elements and interworking beyond the scope of 802.16
  - Provide foundation for subsequent system level interoperability specs driven through WiMAX Forum
- Invited companies: Alvarion, Arraycomm, Alcatel, Cisco, Intel, Motorola, (Nortel, left in September '04) Samsung, Siemens, ZTE
- Process aligned to 3GPP/3GPP2 with Stage 1 (Requirements), Stage 2 (Architecture) and Stage 3 (Protocols)
- Fast progress and demand for more interaction with Service Provider WG led to transition into WiMAX NWG in January '05

- Extremely tight schedule for NWG: Release 1:
  - Stage 2 (Architecture): End of '05
  - Stage 3 (Protocols): End of '06

## **Tenets for the WiMAX Network Architecture**



### **Tenets for WiMAX RAN Architecture** (Siemens contribution to MINA; July '04)

#### **WiMAX** is evolving out of wireline broadband access:

DSL/Cable -> FWA -> Nomadic -> Portable -> Mobile

# Align WiMAX network architecture to common DSL/Cable architectures

smaller networks may follow WiFi hotspot concepts

#### □ Keep regulatory issues of broadband access in mind

- 'unbundeled access'/'bitstream access' in Europe
- nomadic scenario without handover

#### Support network sharing

faster deployment possible

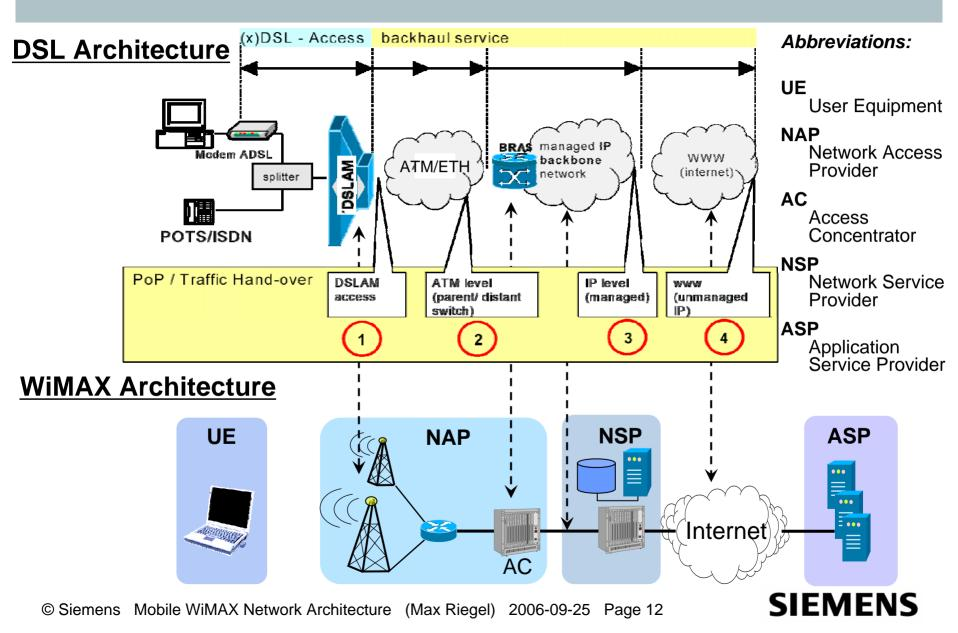
#### **Do not stick with existing 3G core networks**

• 3G optimized for small-to-medium data rates per user

SIFMENS

may become too expensive for broadband usage

## WiMAX is aligned to broadband architectures



#### **Network Access Provider (NAP)**

A business entity that provides WiMAX radio access infrastructure to one or more WiMAX Network Service Providers (NSPs). A NAP implements this infrastructure using one or more Access Service Networks (ASN)

#### **Network Service Provider (NSP)**

- A business entity that provides IP connectivity and WiMAX services to WiMAX subscribers compliant with the Service Level Agreement it establishes with WiMAX subscribers. To provide these services, an NSP establishes contractual agreements with one or more NAPs.
- An NSP may also establish roaming agreements with other NSPs and contractual agreements with third-party application providers (e.g. ASP or ISPs) for providing WiMAX services to subscribers.

#### **ASP (Application Service Provider)**

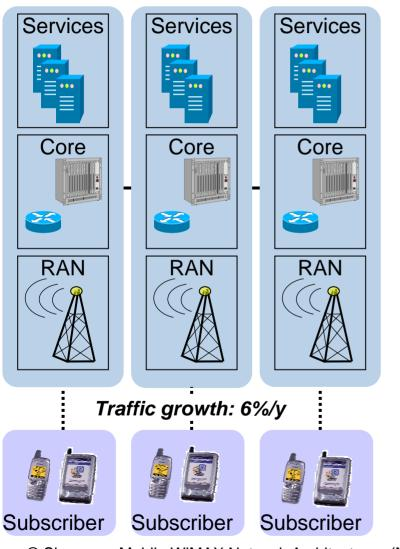
□ Provides value added services, Layer 3+ (e.g. IMS, corporate access, ...)

SIEMENS

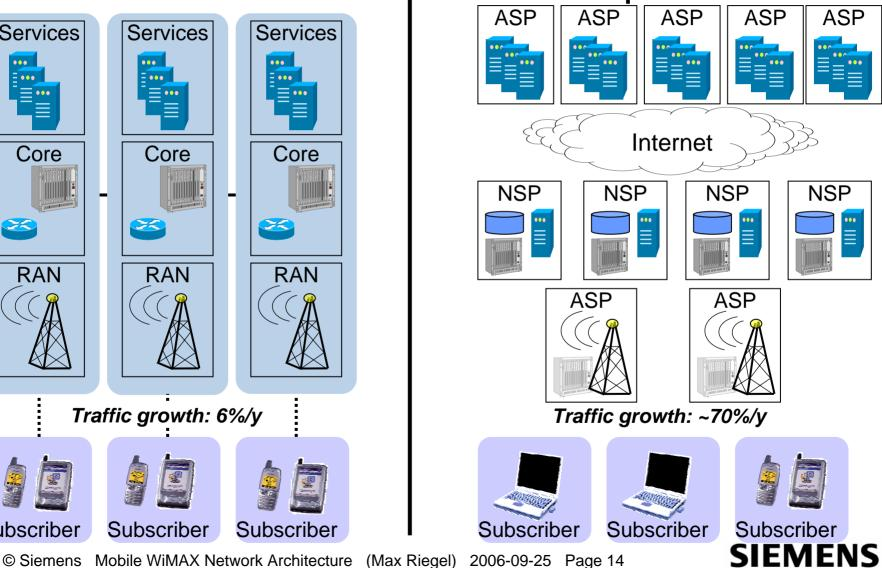
 $\hfill\square$  Provides and manages applications on top of IP

## WiMAX addresses the broadband business

#### **Classical MNO value chain**



#### WiMAX value pattern



## **Basic Tenets for WiMAX Network Architecture**

The WiMAX NWG end-to-end architecture framework shall be modular and flexible enough to not preclude a broad range of flexible implementation and deployment options ranging from:

Centralized or fully distributed or hybrid architectures

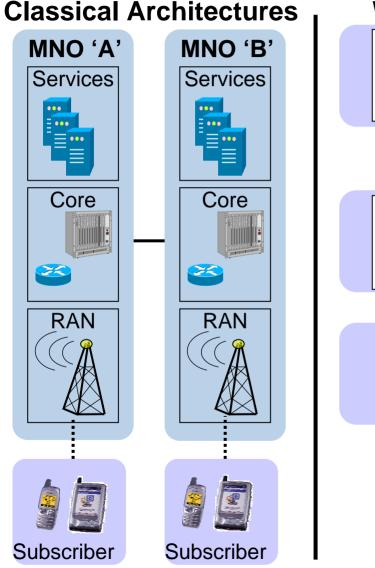
- Cost effective small-scale to large-scale (sparse to dense radio coverage and capacity) deployments
- Urban, suburban and rural radio propagation environments shall be accommodated
- □ Licensed and/or licensed exempt frequency bands
- □ Hierarchical, non-hierarchical or flat access topologies
- □ Co-existence of fixed, nomadic, portable and mobile usage models

The challenge: Come up with an architecture framework that enables vendor-interoperability without sacrificing implementation flexibility and avoiding over-specification

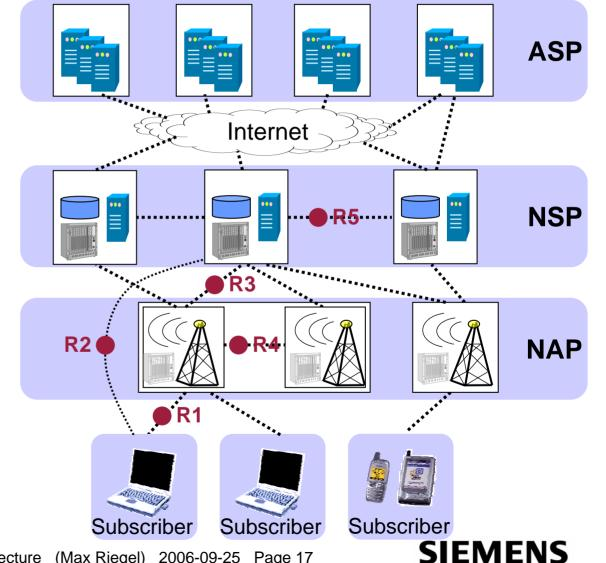
## **The WiMAX Network Reference Model**



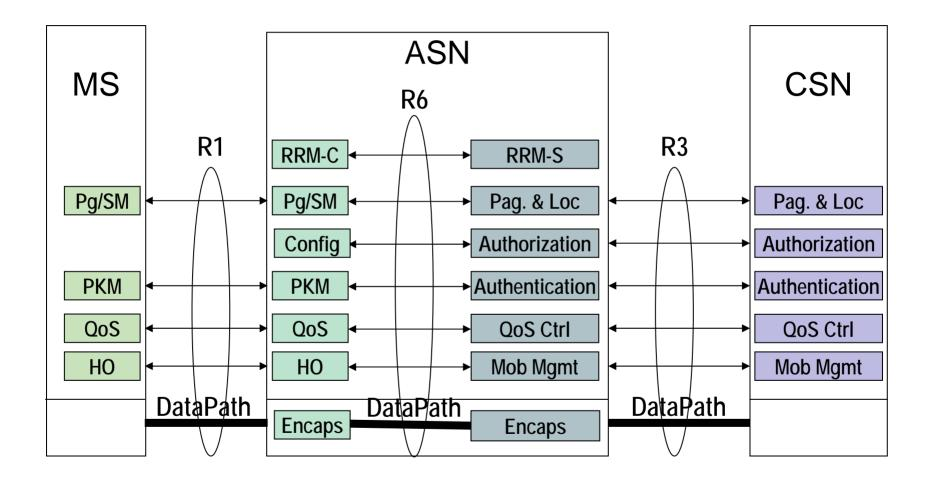
## **WiMAX Network Reference Points**



#### **WiMAX Network Architecture**

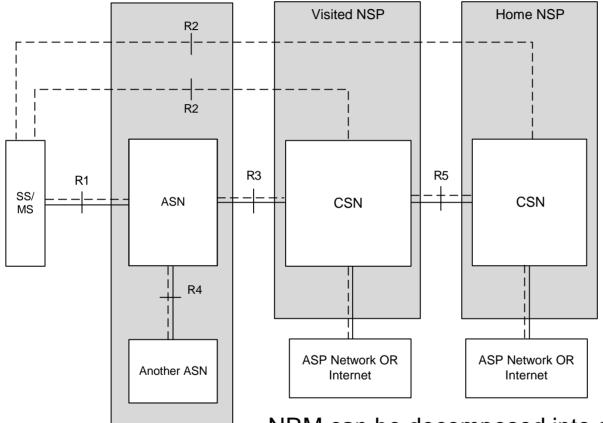


## **Reference Point Structure**



© Siemens Mobile WiMAX Network Architecture (Max Riegel) 2006-09-25 Page 18

## WiMAX Network Reference Model (NRM)



- SS: Subscriber Station
- MS: Mobile subscriber station
- ASN: Access Serving Network
- CSN: Connectivity Serving Network

SIEMENS

- NRM can be decomposed into a number of WiMAX access topological variants:
- Flat/Distributed,
- Hierarchical/Centralized,
- Decomposed versus Integrated BS ...

© Siemens Mobile WiMAX Network Architecture (Max Riegel) 2006-09-25 Page 19

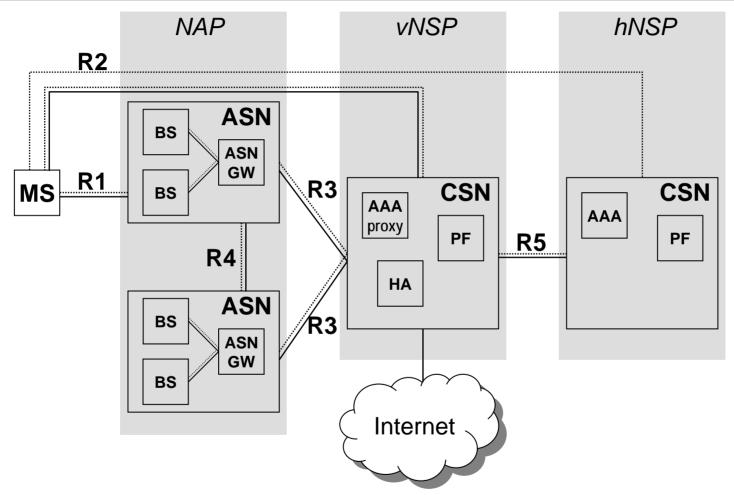
NAP

## Points to note about Reference Model!

Interoperability enforced via reference points without dictating how vendors implement edges of reference points

- Introduces the notion of functional entities which can be combined or decomposed by vendor and/or operator
- No specific physical entities are introduced like SGSN, PDSN from the 3G world
- No single physical ASN or CSN topology is mandated allowing room for vendor / operator differentiation

# WiMAX Network Reference Architecture (roaming case, HA in vNSP)

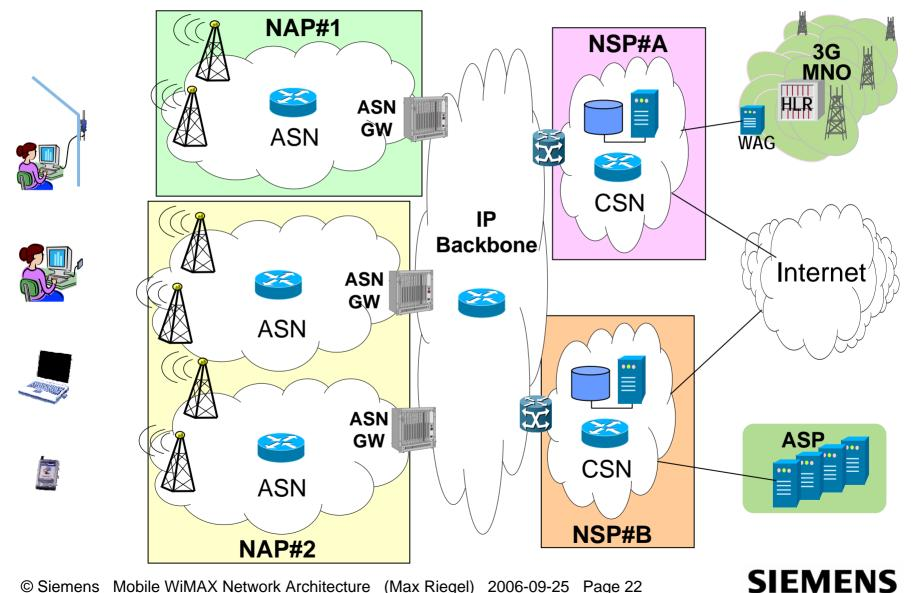


The NRM defines a logical decomposition inside the ASN (BS, ASN-GW)

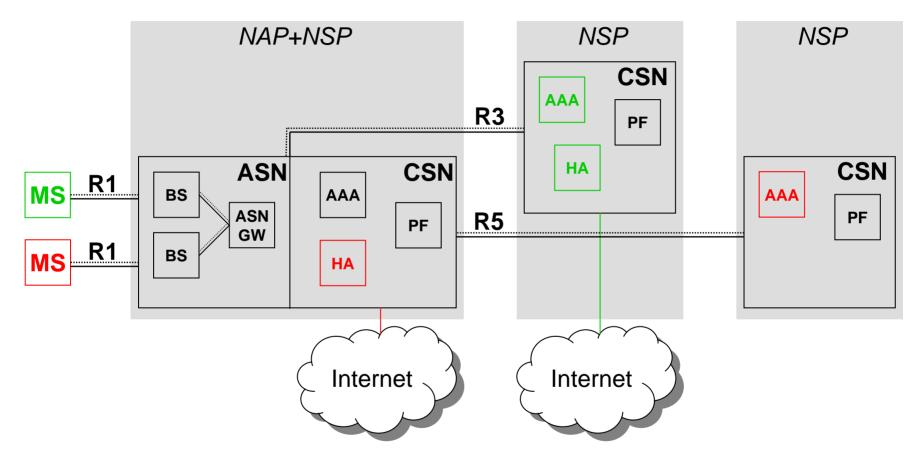
SIEMENS

Most implementations follow this logical structure

## WiMAX Network Deployment w/ NAP sharing



## Real deployments are a mixture of scenarios

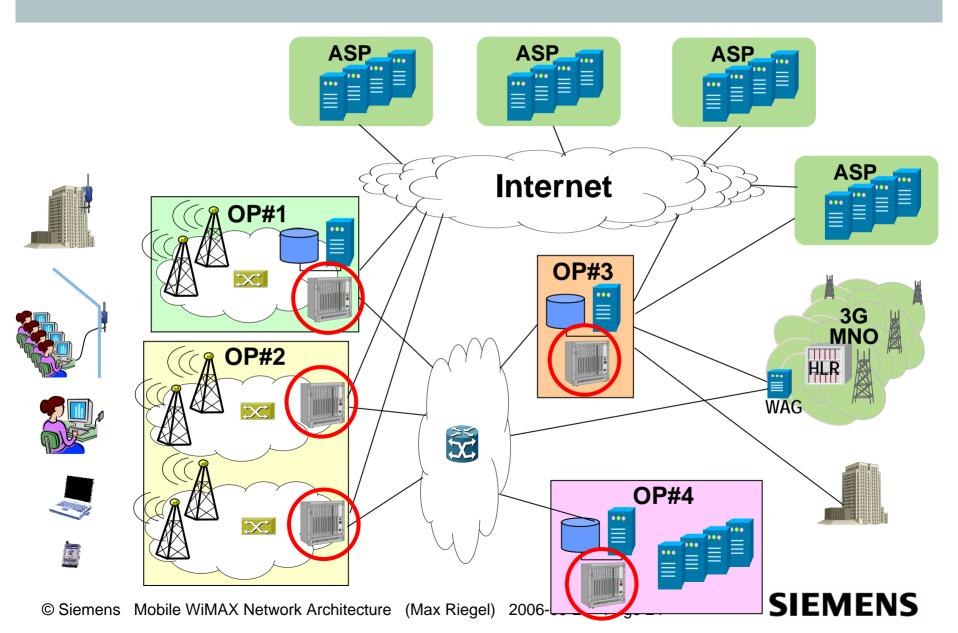


Most access provider will implement direct Internet connectivity by a co-located CSN to minimize transport costs.

Eventually only for roaming users (no own service provider business)

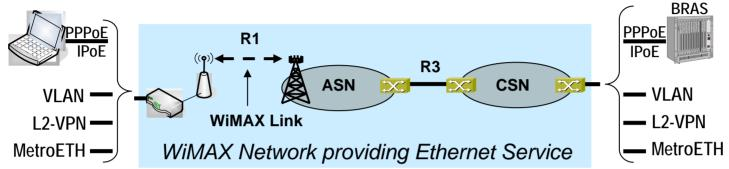
SIEMENS

## 'Very flat' WiMAX Deployment Scenario



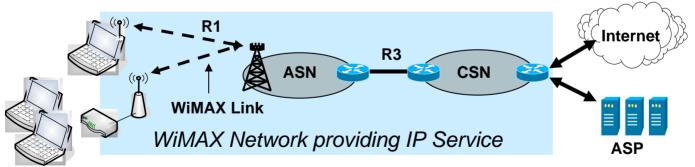
# The same WiMAX network can serve two different kind of services

#### **VLAN Network Service**



- □ The WiMAX network provides plain Ethernet connectivity end-2-end.
  - Like a DSL network, but without wires.

#### **IP Network Service**



The WiMAX network provides IP connectivity to the Internet and operator services for single hosts or multiple hosts behind a gateway.

SIEMENS

Like a 3GPP or 3GPP2 mobile network

## **WiMAX ASN Profiles**



## **Release 1 Features**

Network discovery and selection with roaming support
Authentication and Authorization based on EAP and RADIUS
Accounting support for post-paid as well as pre-paid
IP & Ethernet support over the air (Ethernet optional)

Description of the second s

Enhanced handover procedures but no soft-hand-over/soft-combining

 $\hfill \square$  Mobility Management between ASN and CSN based on Mobile IP

Radio Resource Mgmt. procedures inside ASN

□ Sleep/Idle mode and paging support

□ Simplified QoS framework for data services

□ Support (QoS) for VoIP without support for emergency services

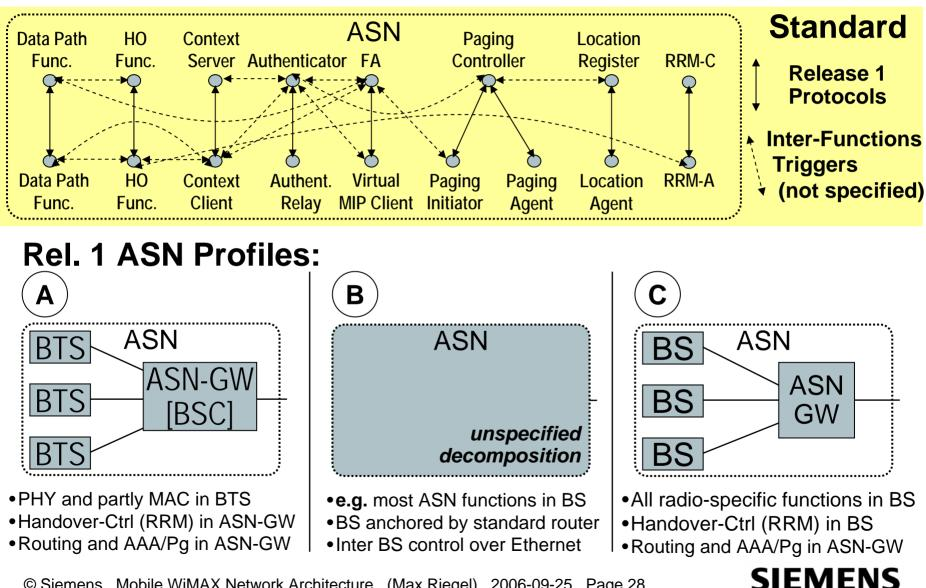
No standardized functional decomposition inside CSN

Two implementation profiles of ASN for standardized BSs and ASN-GWs

- Enable interoperability between BSs and ASN-GWs of different vendors
- Third ASN profile provides full flexibility, but is still interoperable to other ASNs

SIFMFNS

## Mapping functions to ASN Profiles

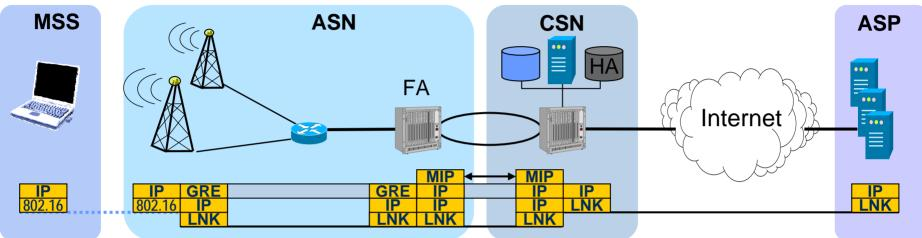


# **Mobility in WiMAX**

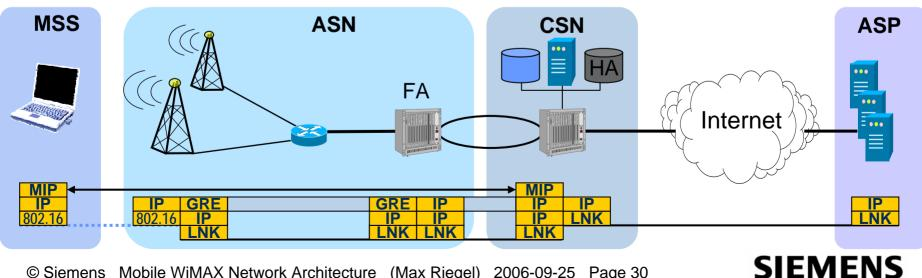


## **Proxy-MIP/Client-MIP Mobility**

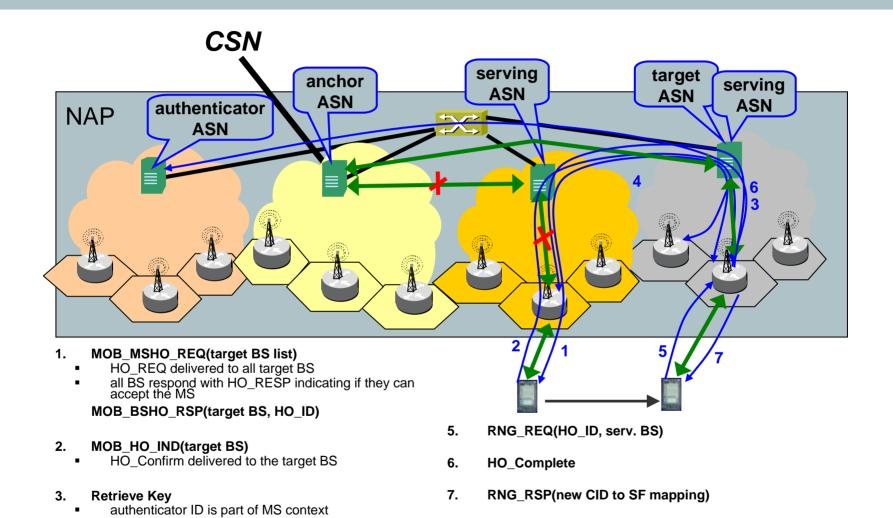
#### **Proxy-MIP:** MIP Client resides in ASN-GW



#### **Client-MIP:** MIP Client resides in MSS



## **General ASN anchored hand-over case**



#### SIEMENS

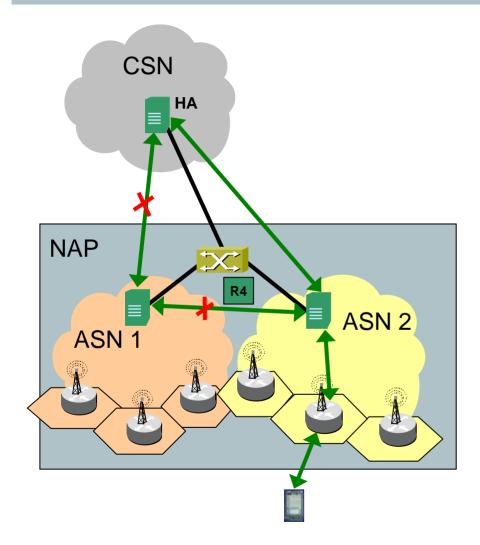
© Siemens WiMAX ASN MM (Domagoj Premec) 2006-09-20 Page 31

Data path to anchor GW

anchor GW ID is part of MS context

4.

## **CSN** anchored mobility



#### **Resulting configuration after ASN MM**

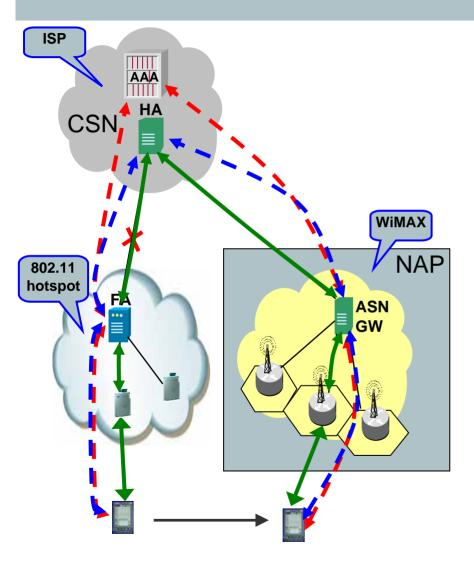
- **CSN** not aware of the handover at all.
- routing within NAP not optimal

#### **CSN-anchored mobility**

- needed to update the CSN (home agent) of the current MS location
- goal is to move the anchor GW to the serving gateway, i.e. to provide optimized path



## **Inter-technology Handover**



#### 1. Assumptions

- only client MIP terminals
- same HA, independant of access technology
- ideally, same subscription in both technologies

#### 2. Attach to hot spot

- link layer establishment
- authentication with home service provider

#### 3. MIP Registration (NAI, CoA)

- MS to FA
- FA relays RegReq to HA
- HA assigns HoA
- MIP tunnel established

#### 4. Switch to different technology

- link layer establishment
- authentication with home service provider
- MIP binding in 802.11 hotspot still active

#### 5. MIP Registration(NAI, new CoA, same HoA)

- through FA
- HA verifies if HOA is allowed for this subscriber
- new MIP tunnel established

#### 6. Optimizations

- Hot spot may release resources after timeout
- HA may send RevocationRequest to old FA
- establishment of link layer connectivity on the new link in advance, including the authenticaiton



Thank you for your attention!