
WLAN IEEE 802.11 aka Wi-Fi

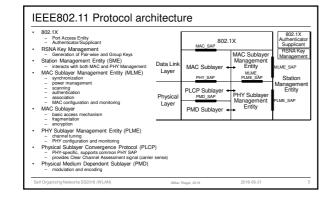
Max Riegel


Lectures overview June 14th — Wi-Fi deployments — Standardization environment — Wi-Fi system architecture — Wi-Fi security June 21th — Medium access functions — MAC layer management frame formats — Quality of Service — Wi-Fi roaming and Hotspot 2.0 — Wi-Fi Direct June 28th — Wireless channel characteristics — Wi-Fi radio for 2.4 GHz and 5 GHz bands — Wi-Gilg extension for 60 GHz bands — Wi-Fi extension for 60 GHz bands — Wi-Fi extension for below 1GHz bands — Wi-All management

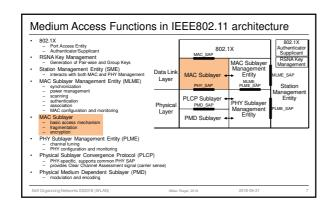
Standards environments
STANDARD REFERENCE


Self Crganizing Networks SS2016 (WLAN) CAMAI Regul, 2018 2018-06-21 3






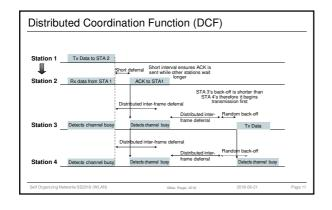


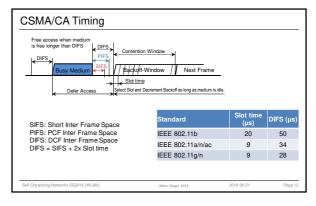




Medium Access Challenges Multiple concurrent transmissions on the same channel create collisions Receiver can't decode the transmitted frames Same issue exists in shared wired medium Ethernet introduced CSMA/CD (Carrier Sense Multiple Access/Collision Detection) to minimize impairments through collisions Wireless medium is more difficult When transmitter is on, a station is not able to detect collisions Access to medium is blocked by transmitter Collisions only detectable through missing acknowledgements of receiver More care necessary to avoid collisions







Request-To-Send/Clear-To-Send (RTS/CTS)

Used to handle congested/heavily loaded radio environment through control of AP



- STA sends a RTS frame to the AP with the amount of time stated in the NAV (Network Allocation Vector) to transmit its data frame including the ACK

 NAV represents the overall transmission duration, i.e. the time needed for transmitting the data frame including the following ACK
- The AP acknowledges the medium reservation with a CTS frame, which contains the updated reservation time in the NAV $\,$
- STA might start transmitting its data when the CTS message arrives
- All stations monitor RTS/CTS frames and use the gathered information from the NAV to adjust their channel access procedure

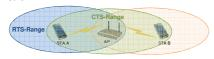
CSMA/CA protocol Defer access based on Carrier Sense. - Either physical through CCA (Clear Channel Assessment) from PHY - Or virtual carrier sense state through NAV (Network Allocation Vector) SIFS SIFS Ack Contention Window Defer Access Backoff after De

- Direct access when medium is sensed free longer then DIFS, otherwise defer and backoff.

 Receiver of directed frames return ACK immediately when CRC is correct.
 - When transmitter does not receive ACK then retransmission of frame is initiated after a random backoff

Hidden Node Problem

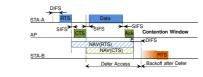
Problem occurs when contending stations for the medium do not hear



- STA-B cannot detect when STA-A occupies the medium
- STA-B may interfere with transmissions of STA-A to the AP
 Without further measures the performance may be seriously impacted
- WLAN provides an mechanism to solve the hidden station problem: Medium access control with RTS (Request To Send) and CTS (Clear To Send)

Hidden Station Solution

- STA-A sends a RTS frame to the AP with the amount of time stated in the NAV (Network Allocation Vector) to transmit its data frame including the ACK
- The AP acknowledges the medium reservation with a CTS frame, which contains the updated reservation time in the NAV
 STA-A might start transmitting its data when the CTS message arrives
 All stations monitor RTS/CTS frames and use the gathered information from the NAV to adjust their channel access procedure
 - STA-B only starts its transmission after expiration of the NAV preferably with RTS to let AP inform hidden neighbors about ongoing transmission.



Fragmentation

- Packet loss probability increases when data packets are
- becoming big in a noisy environment
 Limiting the maximum packet size reduces the probability that a
 packet is hit by a bit failure.
 The MAC Layer provides the function to split packets into
 multiple smaller frames for transmission




Summary: Basic Access Protocol Features

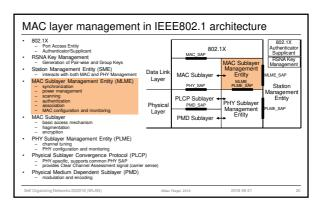
- Distributed Coordination Function (DCF) for efficient medium sharing.

 - Use CSMA with Collision Avoidance derivative.
 Based on Carrier Sense function in PHY called Clear Channel Assessment.
- Robust for interference.

 CSMA/CA + ACK for unicast frames, with MAC level recovery.

 CSMA/CA for Broadcast frames.
- Parameterized use of RTS / CTS to provide a Virtual Carrier Sense function to protect against Hidden Nodes.
- Duration information is distributed by both transmitter and receiver through separate RTS and CTS Control Frames.
- Includes fragmentation to cope with various PHY conditions and longer frame sizes.





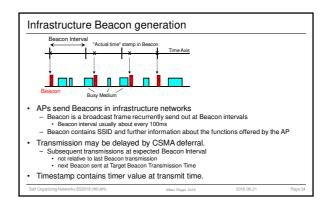
Topics covered in this section

- · MAC layer management
 - Overview
 - System management
 - Timer synchronization function
 - Power management
 - Session management
 - · Session establishment Scanning
 - Network selection
 - Authentication
 - Association
 - · Mobility support
 - Message attributes

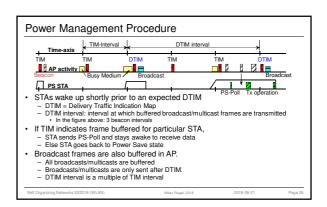
MAC Layer Management - Overview


- System Management
 Synchronization (Timer Synchronization Function)
 Synchronization of timers of STAs and APs
 Power Management
 Support of periodic sleep of STAs with power save mode
 Buffering of downstream MAC trames in the AP
 Indication of pending traffic by Traffic Indication Map in Beacon
- Dollering or Commission and The Commission of the Commission of

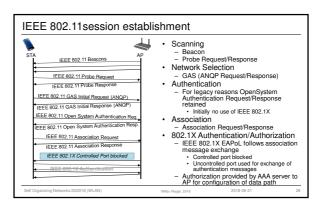
WLAN IEEE 802.11 MAC Layer Manage SYSTEM MANAGEMENT



Timing Synchronization Function (TSF) All STAs maintain a local timer. Used e.g. for NAV, Power Management and other purposes All station timers in BSS are synchronized Timing Synchronization Function (TSF) Keeps timers from all STAs in synch AP controls timing in infrastructure networks For IBSS realized by distributed procedure Timing conveyed by periodic Beacon transmissions Beacons contain Timestamp for the entire BSS Timestamp from Beacons used to calibrate local clocks Not required to hear every Beacon to stay in synch



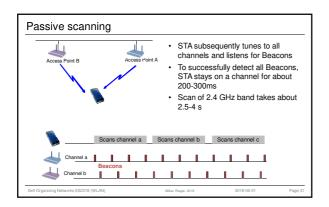


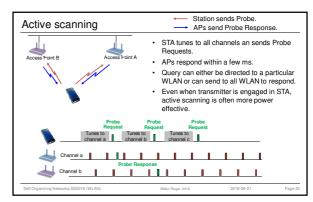



Session Management
SCANNING

Self Organizing Networks SSS018 (WLAN) Code: Regal, 2018 2018 2018-96-21 29


Scanning Scanning is process of finding available APs and WLANs WLANs identified by Service Set Identifier (SSID) Silvia an arbitrary human readable network name with up to 32 ASCII characters All APs of a WLAN (= Extended Service Set) have the same SSID Silvia are not necessarily unique To enable unique WLAN names, SSID can be amended by Homogeneous Extended Service Set Identifier (HESSID) HESSID is a Moc address (SSID) of one of the APs of the ESS APs identified by Basic Service Set Identifier (BSSID) Silvia is the MAC address used in the radio transmission frames as AP address WLAN identification information can be detected Either by decoding information carried in the Beacons Passive Scanning Or by sending out broadcast frames querying responses with WLAN identification information from adjacent Aps Active Scanning









Generic Advertisement Service A Wi-Fi terminal scans the air for finding the near-by access points Either by passive scanning (Beacon) or by active scanning (Probe Request & Probe Response) Questions arising when discovering an access point: **Is this my Home Service Provider?** **Is this a Visited Service Provider?** **But this Service Provider offer the services I need?** **Do I need any provisioning for this Service Provider?* The information in the beacon or probe response is often not sufficient to make the appropriate decision Introduced by 802.11u, IEEE 802.11 defines a protocol allowing to query additional information about the Wi-Fi access before initiating the association and authentication GAS (Generic Advertisement Service) provides a container for the ANQP (Access Network Query Protocol), which provides more information about the Wi-Fi access



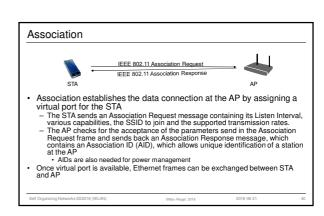
Venue Name Provides zero or more venue names associated with the BSS to support the user's selection. Network Authentication Type Provides a list of authentication types carrying additional information like support for online enrollment or redirection URL. Roaming Consortium Provides a list of information about the Roaming Consortium or Subscription Service Providers (SSPs) whose networks are accessible via this AP. Provides STA with the information about the Roaming Consortium or Subscription Service Providers (SSPs) whose networks are accessible via this AP. Provides STA with the information about the availability of IP address version and type that could be allocated to the STA after successful association. **Solution** **Domain Name** Provides a list of Network Access identified (NAI) realms corresponding to SSPs or other entities wincs enewhorks or services are accessible via this AP. **Optimizing April y and Event of the High Vision of the SSPs. **GPP Cellular Network* Contains cellular inormation such as network advertisement information and a very services and a Po access 3GPP non-AP STA in selecting an AP to access 3GPP networks. **Domain Name** Provides a list of Network Access dentities AP. **Contains cellular inormation such as network advertisement information and a very services and a provides of the services of the services of the services of the services of the entity operating the IEEE 802.11 access network. **Solution Name** **Solution Name** **Provides a list of Network Access dentities (NAI) realms corresponding to SSPs or other entities wince networks of services are accessible via this AP. **Contains cellular inormation such as network advertisement information and a very services and a provides of the services of the serv

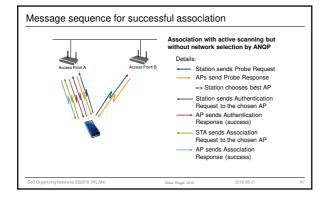





Session Management
ASSOCIATION

Self Opasicine Networks SSS018 (VILAN)





Disassociation, Re-association Disassociation Frame containing a reason code for termination of an association Re-association Special form of Association procedure to support reconnection to another AP of the same ESS Request frame additionally contains BSSID of previous AP Allows new AP to contact previous AP for transfer of previous session info and pending data frames Re-association is used for realizing 'mobility' in IEEE 802.11 within the same ESS (SSID).



Mobility inside an ESS by link layer functions

Station decides that link to its current AP is poor...

- Station uses scanning function to find another AP
- or uses information from previous scans
- Station sends Re-association Request to new AP
- If Re-association Response is successful
- then station has roamed to the new AP
- else station scans for another AP
- If AP accepts Re-association Request
- Normally old AP is notified through Distribution System
- AP indicates Re-association to the Distribution System

Process shown without reestablishing the security context!

Local distribution network

Handoff Time

- Total handoff time not deterministic but influenced by statistical
- variations of multiple protocol steps

 Main variation by scanning procedure and period (~ 90%)
- Most of the messaging may occur for scanning
 Actual handoff extremely fast (Reassociation Request & Response)
 WPA2 security adds another challenge
- . Keying material to be established at the new AP
- Possibilities to reduce the handoff time:
- Reduce time needed to detect new AP with better radio link
 periodic scanning, despite being connected to the old AP
 selective canning (using only a subset of all possible channels
 exploiting other information about neighbor Aps
- Reduce time to establish security context at new AP
- Fast roaming support, introduced by 802.11r, allows for pre-establishment of keys

Layer 2 Mobility Considerations

- · Link loss detection
 - The STA detects a low signal quality or no signal from the access point
 - The STA detects an increasing error rate of transmitted MAC frames
 Slower than previous approach, but may be more predictive

 The STA detects an increasing error rate of transmitted MAC frames
 Slower than previous approach, but may be more predictive
- Requirement for the support of Layer 2 Mobility in WLAN:
 - All access points are connected directly over a single Ethernet
 Inter access point communication happens by new AP informs infrastructure and previous AP by Layer-2 update frame on the wire
- For larger coverage areas this is not reasonable anymore
 Layer 2 broadcast domains are of limited size

 - Multiple Distribution Systems are interconnected (usually with routers); Thus, layer 2 handoffs are not possible between the Distribution Systems
 Solution by handoffs between the Distribution Systems are performed with
 - higher layer mechanisms e.g. Mobile IP

MAC MANAGEMENT MESSAGES

MAC Management messages attributes

- Beacon (9.3.3.3)

 Timestamp, Beacon Interval, Capabilities, ESSID, Supported Rates, Parameters, ...
 Traffic Indication Map

 Probe Request (9.3.3.10)

 SSID, Supported Rates, Parameters, ...
 Traffic Indication Map

 Probe Response (9.3.3.1 reg. Capabilities, SSID, Supported Rates, Parameters, ...
 Timestamps (9.3.3.1 reg. Capabilities, SSID, Supported Rates, Parameters, ...
 Same as for Rescon except for TIM
 Authentication (9.3.3.12)

 Authentication algorithm, Transaction number, Status code, Parameters, ...
 Same as for Rescon except for TIM
 Authentication (9.3.3.13)

 Deauthentication (9.3.3.13)

 Capability, Listen Interval, SSID, Supported Rates, ...
 Ressociation Reguest (9.3.3.9)


 Capability, Status Code, AlD, Supported Rates, ...
 Reassociation Reguest (9.3.3.9)


 Capability, Listen Interval, SSID, Current AP Address, Supported Rates, ...
 Reassociation Response (9.3.3.9)

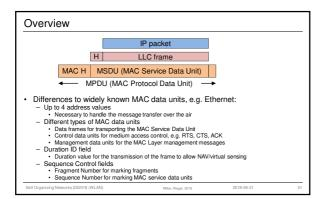
 Capability, Status Code, AlD, Supported Rates, ...
 Disassociation Response (9.3.3.9)


 Capability, Status Code, AlD, Supported Rates, ...
 Disassociation (9.3.3.6)

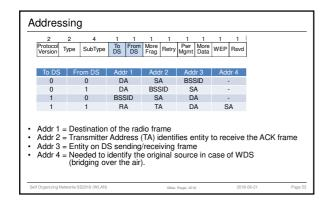
 Resison code










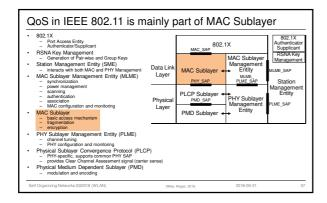





















QoS Limitations of legacy IEEE 802.11 MAC


- · DCF (Distributed Coordination Function)
 - Relies on CSMA/CA and optional 802.11 RTS/CTS for sharing the radio resource between STAs
 - Only support best-effort services
 - No guarantee in bandwidth, packet delay and jitter
 - No Quality of Service (QoS) guarantees.
 - In particular, there is no notion of high or low priority traffic.
 - Throughput degradation in heavy loaded environments due to collisions
- · PCF (Point Coordination Function)
 - Defined in legacy IEEE 802.11, now obsolete
 - AP assuming the full control over the medium during CFP
 - Not taking into account real scenarios with overlapping WLANs
 - Transmission duration of the polled stations is not known to the AP

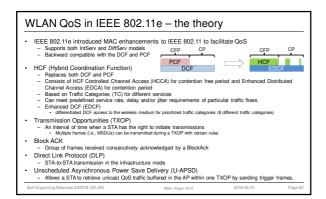
- Inefficient and complex central polling scheme

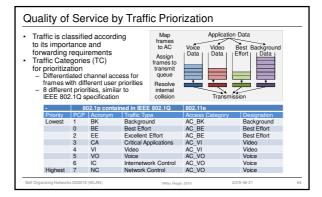
Poll Oceanizing Notworks P22019 (MI AN)

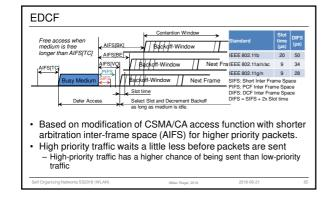
2018-06


18-06-21 Page 61




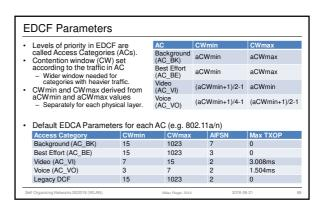












Parameterized QoS for Traffic Stream

- QoS is characterized by a set of parameters, called Traffic Specification (TSPEC)
- A Traffic Stream (TS) is set up between transmitter and receiver

 TSPEC specifies service rate, delay and jitter requirements of particular traffic flows.

Octets: 3	2	2	4	4	4	4	4		4
TS Info	Nominal	Maximum	Minimum	Maximum	Inactivity	Suspension	Service S	tart	Minimum
	MSDU Size	MSDU Size	Service Interval	Service Interval	Interval	Interval	Time		Data Rate
4	4	4	4	4		2			
Mean Data	Peak Data	Maximum	Delay	Minimum PHY	Surplus Bandwidth		Medium		
Rate	Rate	Burst Size	Bound	Rate	Allowance		Time		

- Management commands for negotiation of TSPECs between STA and AP: ADDTS Request
- ADDTS Response DELTS
- After successful negotiation of a TSPEC a STA can contend for a TXOP and
 - then leverage the medium up to the TXOP time limit.

 TXOP time limits of an AP are conveyed in the beacon.

Improving channel utilization and efficiency

- Transmission Opportunities
 - TXOP is a time interval during in which a station can send as many frames as possible

 But staying within the maximum duration of the TXOP

 Frames too large for a single TXOP are fragmented into smaller frames.

 TXOP's reduces the problem of low rate stations gaining too much channel time
 - Block Acknowledgement
- Group of frames received consecutively acknowledged by a BlockAck
- Direct Link Protocol (DLP)


 STA-to-STA transmission in the infrastructure mode

 DLP handles the problems related, e.g. power saving of the receiving STA

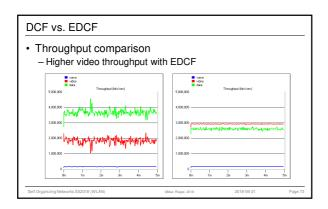
- Unscheduled Asynchronous Power Save Delivery (U-APSD)

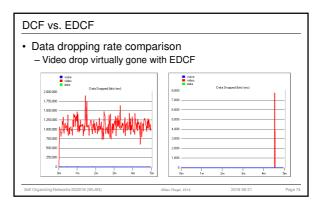
 Legacy power-save mode is based on DIFS without protection of medium access

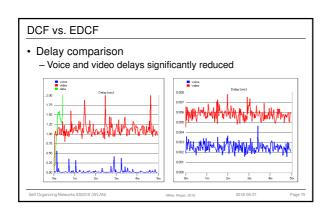
 Allows a STA to retrieve unicast QoS traffic within one TXOP buffered in the AP by sending trigger frames.
- U-APSD exchange of frames occurs with SIFS separation
 Medium remains locked during the exchange.




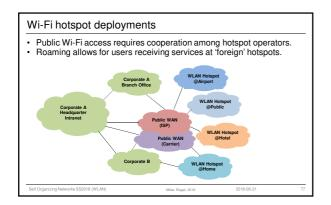
WMM performance: Comparison DCF vs. EDCF E.g: Sunghyun Choi; J. del Prado; Sai Shankar N; S. Mangold, IEEE 802.11e contention-based channel access (EDCF) performance evaluation, IEEE International Conference on Communications, 2003. http://www.cs.ihu.edu/~baruch/RESEARCH/Research_areas/Wireless/wi-public_html/class-papers/802.11e-performance.pdf Fixed data rate of 802.11b 11 Mbps; 2 video, 4 voice, and 4 data stations Buffer size: 20 kbit for voice, 1Mbit for video, infinite for data Traffic pattern and default EDCF parameters: Type Inter-arrival Time (Avg. in sec) Frame Size (b Voice Constant (0.02) 92 0.0368 Data Exponential (0.012) Type Prior. AC AIFS CWmin CWmax TXOP limit (msec) PIFS PIFS 31 DIFS 31 1023 0

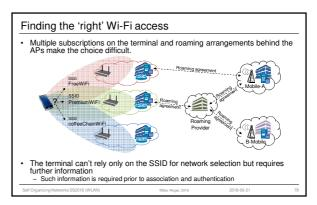


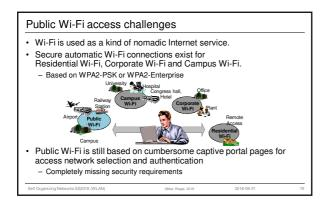


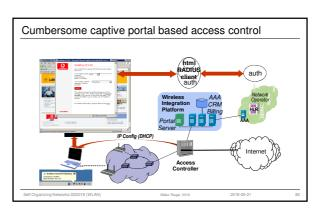







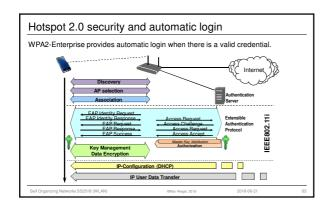








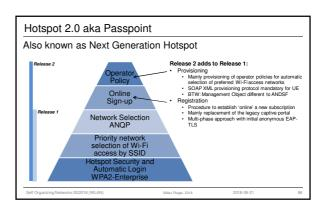
What's wrong with (current) public Wi-Fi access? Usability Problems Web-page redirection (browser hijacking) Error prone for many reasons Login process Browser-based authentication required before any other application can be used. To redentials with hidden time-limits No reliable indication whether the service has been stopped due to problems or expiration Manual interaction and selection Manual interaction and selection expiration Hotspots operated by roaming partners Roaming relationship can't be detected before bringing up the portal pages Roaming relationship can't be detected before bringing up the portal pages Self Organizary Networks SS0018 (WLAN) Self Coganizary Networks SS0018 (WLAN) Security Threats in portal-based hotspots Evil twin attack An attacker minus a legitimate of the start same SSID An attacker takes over the Wi-Fi mobile device to disassociate from the Wi-Fi network. EavesGropping An attacker intercepts the Wi-Fi communications and derives personal information such as passwords, credit card numbers, photographs, and emails. Security threats are caused by missing link layer security!



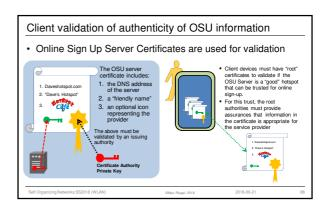


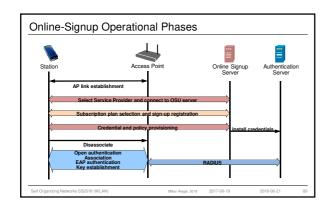







Online sign-up procedure Hotspots offering online sign have two ESSs: An OSU ESS that supports online sign up A production ESS that provides network access to the authenticated mobile device. In case of secure OSU ESS, same SSID as used for production ESS can be used, when un-authenticated STA is kept in 'isolated' mode with only access to OSU server. Registration procedures The mobile device is setting up a new account with an SP or hotspot provider. Begins with the mobile device authenticating the OSU server. During the OSU procedure, the user will manually enter information, such as contact information and payment method, as required by the SP to obtain an account. Credentials and related metadata provisioned are bound to this account. Provisioning procedures Credentials and related metadata are downloaded to STA and installed for subsequent authenticated access to service







Wi-Fi Direct Overview

- · Ability to create direct connections between Wi-Fi devices.
- No Wi-Fi router or AP required; devices can connect to each other anytime anywhere.
- Device discovery and service discovery support identification of potential peers before setting up connection.
- Connection set-up based on Wi-Fi Protected Setup for simple provisioning of secure context.
- Security based on WPA2-PSK.
- · Optional support for Wi-Fi Direct Services, supporting transfer of files, printing documents, playing media, and displaying screens.
- Open service API for implementation of other services.
- Wi-Fi Direct is compatible with all Wi-Fi radio standards but does not support 802.11b (11 Mbps) mode.


Wi-Fi Direct P2P Groups and Clients Wi-Fi Direct is based on infrastructure mode
Group owner takes role of AP
Controls, which device can join
Provides BSS functions
- Sending Beacons
- Repording by proble requests
Wi-Fi Direct devices can act either as group owner or P2P client
- Legacy clients can connect as P2P client only
Wi-Fi Direct devices can a join standard infrastructure mode or
can join/set-up Wi-Fi Direct peer-to-peer connection.
Wi-Fi Direct devices can ab e concurrently connected to P2P group
and infrastructure APS
Requires at least two independent MAC instances in the device
- Can be used to provide infrastructure access to others in the group
- Concurrency can be controlled through group owner
Persistent groups allow to re-invoke previously established groups without re-

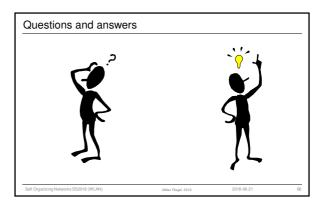
provisioning

Wi-Fi Direct key mechanisms Service Discovery Mechanism to facilitate discovery of higher-layer services. Can be exercised prior to establishing a Wi-Fi Direct device connection. Optional P2P Group Management Group Formation Mechanism to determine which Wi-Fi Direct device is in charge of the Group. Mandatory Invitation Mechanism that allows a Wi-Fi Direct device to invite another Wi-Fi Direct device to join an optional existing Group. Client Discovery Mechanism enabling a Wi-Fi Direct device to discover which Wi-Fi Direct devices are in an Mandatory existing Group. Power Management P2P-PS and Adaptations of legacy Power Save and WMM-Power Save mechanisms that enable P2P-WMM®-PS additional savings for Wi-Fi Direct devices. Notice of Absence
Technique enabling a Wi-Fi Direct device that is in charge of a Group to reduce power consumption by communicating a planned absence.

Opportunistic
Technique enabling Wi-Fi Direct device that is in charge of a group to reduce power Power Save
consumption by entering a doze state while connected Wi-Fi Direct devices are dozing.

Wi-Fi Direct Services architecture Wi-Fi Direct supports P2P services framework, but does not mandate its use. P2P services framework facilitates interoperable implementations of common P2P Арр App App App App App Service Service Service Print Play Display Send Service Enable Service Wi-Fi Peer-to-Peer services Application Service Platform Wi-Fi Peer-to-Peer





Questions...

Medium Access Functions

- Why does collision detection with immediate termination of transmission usually not work in wireless?

 What means are used by IEEE 802.11 to avoid collisions?
 What does SIFS mean, and for which frame is it used?
 What is the difference between readem bealts. 1)

- What is the difference between random backoff and exponential backoff? 4)
- How is virtual carrier sensing done?
- When does a receiver respond with an ACK to a received frame? What is the issue of the hidden station problem?

- Which procedure is used to mitigate the hidden station problem? Which message is used by a receiver to respond to a 'Request To Send'? 10) When is it beneficial to fragment the transmission of a long frame?

More questions...

- Mac Layer Management

 1) What does MLME stand for?

 2) What are the two main functions of the MAC layer Systems Management?

 3) What is the purpose of the Timer Synchronization Function?

 4) Please shortly outline the role of the Delivery Traffic Indication Message for the power management in IEEE 802.11

 5) Which sequence of MAC management procedures is necessary for the establishment of a connection in IEEE 802.11

- Which sequence of MAC management processories is reconscitor in IEEE 802.11
 What is the purpose of scanning?
 What are beacons in IEEE 802.11?
 Explain the difference between active scanning and passive scanning.
 What stands 'GAS' in IEEE 802.11 for?
 What is the purpose of ANOP in IEEE 802.11?
 How is ANOP related to GAS?
 What is the purpose of IEEE 802.11 association procedure?
 What is a Reassociation in IEEE 802.11?
 Please shortly explain the MAC procedures for handover from on AP to another AP of the same ESS.
 What are the limitations of Layer 2 mobility management? 11) 12) 13) 14)
- 15)

More questions...

Quality of Service

- How does the Distributed Coordination Function (DCF) work?
 What means EDCF, and what enhancement does it add to DCF?
- What HCF stands for, and what previous coordination function has been replaced by it?
- By which standard amendment was QoS support added to IEEE 802.11? 4)
- What main functions were added to 802.11 by 802.11e?
- How many priority classes does WMM support? What is WMM?
- What are the QoS classes supported by WMM?
- Through which method are traffic classes realized in 802.11e?
- 10) What does TSPEC mean, and for what is it used?

More questions...

Hotspot 2.0

- What is the benefit of 'Roaming'?
 How is the access method for public Wi-Fi through opening a Web page called?
 What is the main benefit of Hotspot 2.0?

- What is ANQP used for Hotspot 2.0?
 How can a station detect that an AP supports Hotspot 2.0?
 What is the brand name of the Wi-Fi Alliance certification program for Hotspot 2.0?

- or Hotspot 2.0?

 In which release of Hotspot 2.0 was Online Sign-Up added?

 What special server is needed for online signup support?

 How many ESSs are required for online signup?

 By which mean verifies the user the identity of the OSU provider?

Anything left for today?



See you again next week®