

IEE802.11 Wireless LAN


The broadband wireless Internet

Maximilian Riegel



WLAN Dream Finally Seems to Happen...

- □ Recently lots of serious WLAN activities have been announced
 - Big players have invested in WLAN (Cisco, Intel, Nokia)
 - Integrated WLAN solutions appearing (Apple, IBM, Dell, ...)
- □ Wireless IP solutions have lots of momentum!
 - People desire wireless IP terminals and access devices
- □ WLAN offers a good mobile solution for indoor IP access
 - Added value for the user Flexibility, user mobility
 - Added value for ISP solution for public high speed IP access
- WLAN standards are converging -IEEE 802.11b rules
 - O Interoperability has been the main obstacle



wlan-tutorial.ppt-2 (28.11.2000) 2000 © Maximilian Riegel

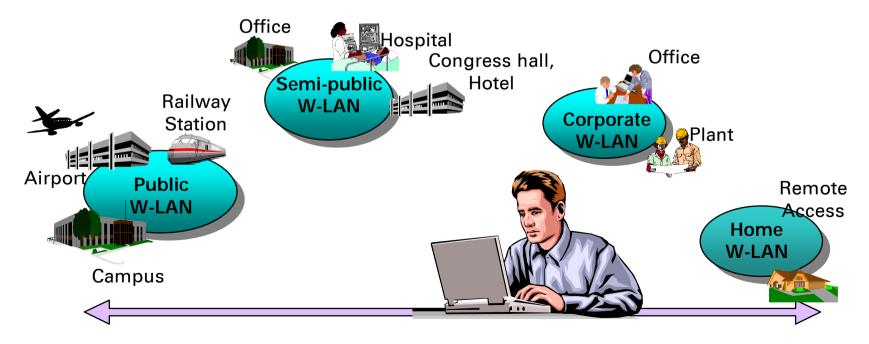


The Wireless LAN market has taken off...

- In the past:
 Deployment of WLAN for vertical markets moderate growth
- □ Now:

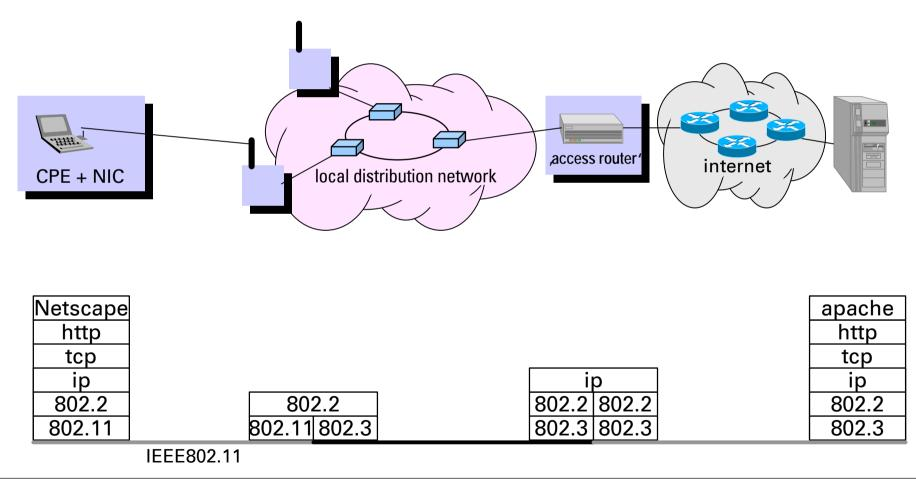
Ubiquitous broadband wireless Internet access - *the killer app*

⇒ IEEE802.11b 11 Mbps Wireless LAN everywhere





Wireless LAN IEEE802.11 Basic Architecture





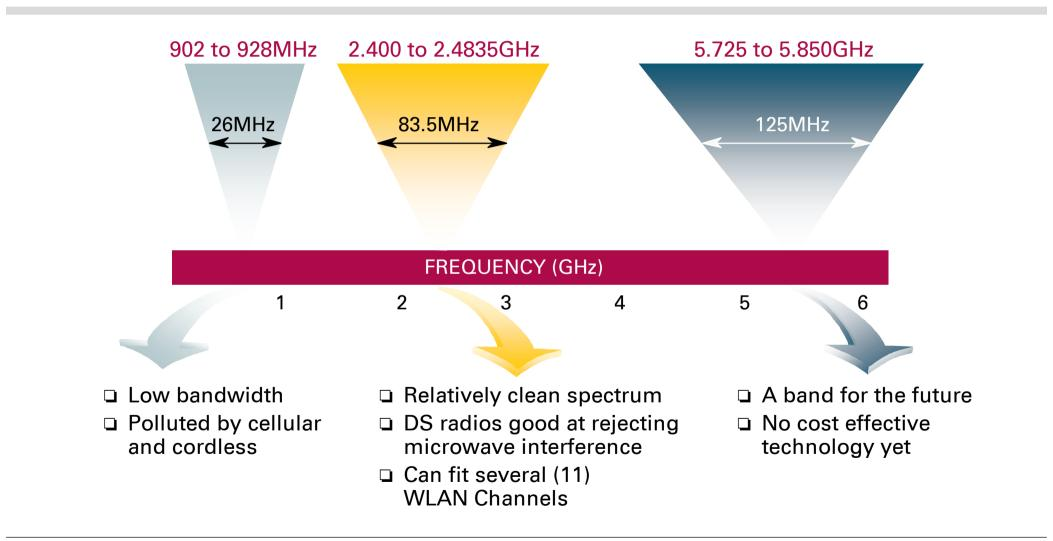
What is unique about wireless?

Difficult media

- o interference and noise
- o quality varies over space and time
- o shared with "unwanted" 802.11 devices
- shared with non-802 devices (unlicensed spectrum, microwave ovens)
- Full connectivity cannot be assumed
 - o "hidden node" problem
- Image: Mobility
 - o variation in link reliability
 - o battery usage: requires power management
 - o want "seamless" connections
- Security
 - ${\rm O}\,$ no physical boundaries
 - $\odot\,$ overlapping LANs
- Multiple international regulatory requirements



Industrial, Scientific and Medical (ISM) Bands





Wireless IEEE802.11 Standard



802.11 Standard supports 3 Physical Layers

- Frequency hopping
 - Limited to 2Mbps data rate
 - Requires more network overhead
 - Has higher power density that can generate interference

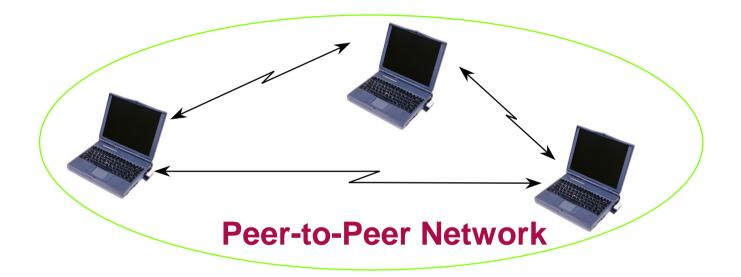
O Direct sequence

- ⇒ Only PHY to support the 11Mbps data rate
- Low power density to minimize interference
- o Infrared
 - ⇒ Range limited

Approved June 1997 802.11b approved September 1999



IEEE802.11 Ad Hoc Mode

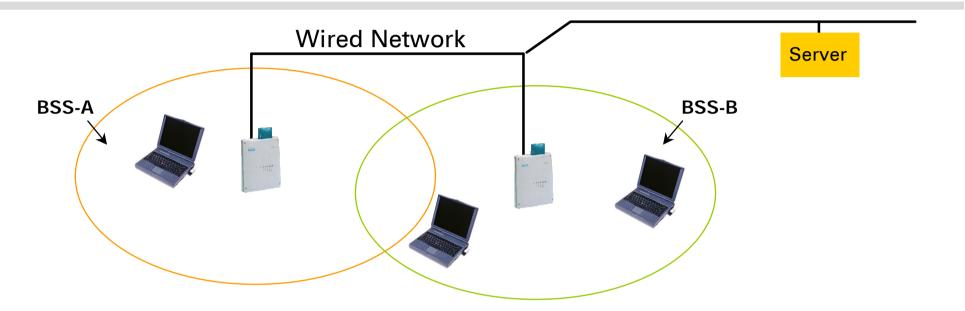


Independent networking

- o Use Distributed Coordination Function (DCF)
- Forms a Basic Service Set (BSS)
- Direct communication between stations
- O Coverage area limited by the range of individual stations



IEEE802.11 Infrastructure Mode



- □ Access Points (AP) and stations (STA)
- BSS (Basic Service Set): a set of stations controlled by a single coordination function
- Distribution system interconnects multiple cells via access points to form a single network
- □ Extends wireless coverage area and enables roaming



IEEE 802.11 Network elements

Distribution system

- O Used to interconnect wireless cells
 - ⇒ multiple BSS connected together form an ESS, Extended Service Set
 - ⇒ Allows mobile stations to access fixed resources
- Not part of 802.11 standard
 - ⇒ could be bridged IEEE LANs, wireless, other networks ...
 - ⇒ Distribution System Services are defined

Access Points

- Stations select an AP and "associate" with it
- Support roaming
- O Provide other functions
 - ⇒ time synchronization (beaconing)
 - ⇒ power management support
 - ⇒ point coordination function
- Traffic typically (but not always) flows through AP
 - ⇒ direct communication possible



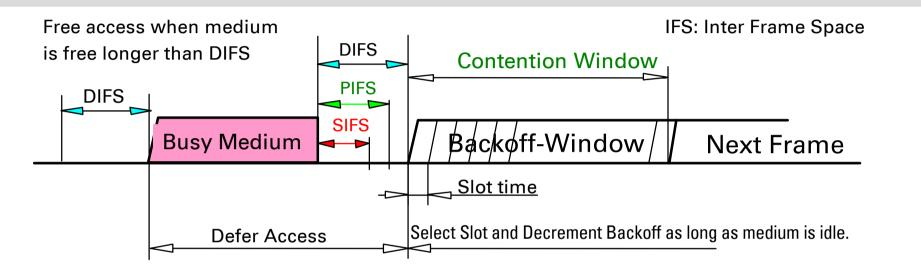
MAC Functionality

□ Independent and Infrastructure configuration support

- Each BSS has a unique 48 bit address
- Each ESS has a variable length address
- □ CSMA with collision avoidance
 - MAC-level acknowledgment
 - allows for RTS/CTS exchanges (hidden node protection)
 - o MSDU fragmentation
 - o "Point Coordination" option (AP polling)
- Association and Reassociation
 - station scans for APs, association handshakes
 - $\odot\,$ Roaming support within an ESS
- Power management support
 - o stations may power themselves down
 - $\odot\,$ AP buffering, distributed approach for IBSS
- Authentication and privacy
 - Optional support of "Wired Equivalent Privacy" (WEP)
 - Authentication handshakes defined



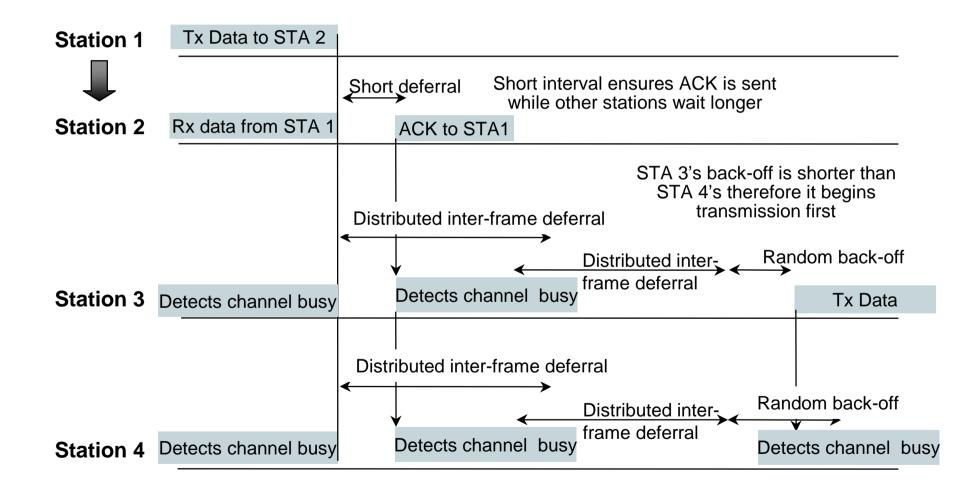
CSMA/CA Explained



- □ Reduce collision probability where mostly needed.
 - Stations are waiting for medium to become free.
 - Select Random Backoff after a Defer, resolving contention to avoid collisions.
- Efficient Backoff algorithm stable at high loads.
 - Exponential Backoff window increases for retransmissions.
 - Backoff timer elapses only when medium is idle.
- □ Implement different fixed priority levels

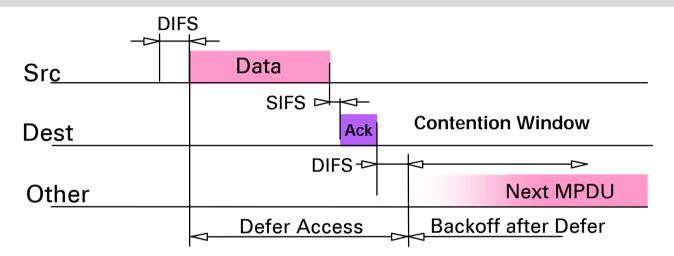


Carrier Sense Multiple Access Collision Avoidance (CSMA/CA)





CSMA/CA + ACK protocol



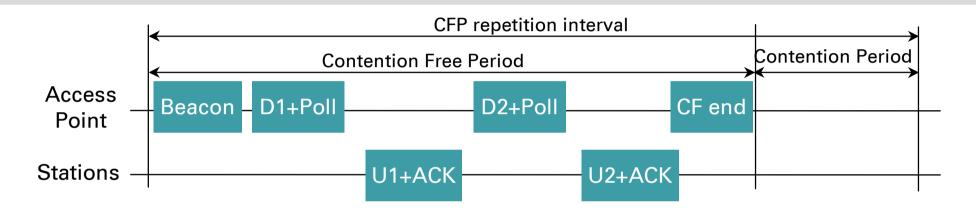
Defer access based on Carrier Sense.

• CCA from PHY and Virtual Carrier Sense state.

- Direct access when medium is sensed free longer then DIFS, otherwise defer and backoff.
- Receiver of directed frames to return an ACK immediately when CRC correct.
 - When no ACK received then retransmit frame after a random backoff (up to maximum limit).



IEEE802.11 Point Coordination Function (PCF)

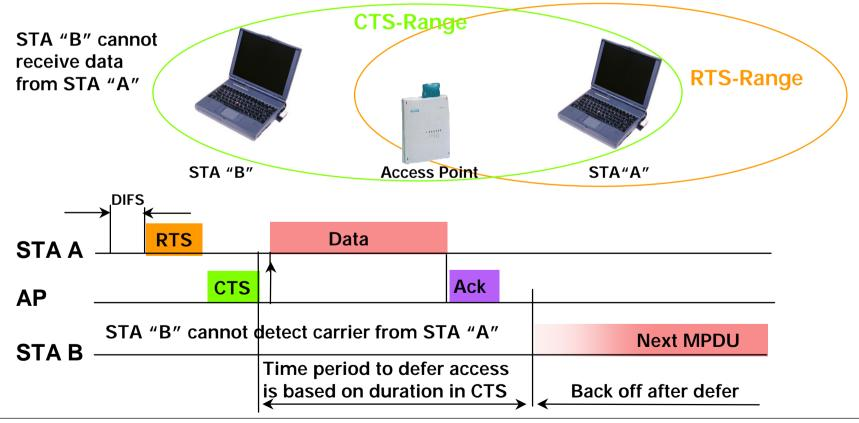


- Optional PCF mode provides alternating contention free and contention operation under the control of the access point
- The access point polls stations for data during contention free period
- Network Allocation Vector (NAV) defers the contention traffic until reset by the last PCF transfer
- PCF and DCF networks will defer to each other
- □ PCF improves the quality of service for time bounded data



"Hidden Node" Provisions

Problem – Stations contending for the medium do not *Hear* each other Solution – Optional use of the *Duration* field in RTS and CTS frames with AP



Wireless LAN

wlan-tutorial.ppt-16 (28.11.2000) 2000 © Maximilian Riegel



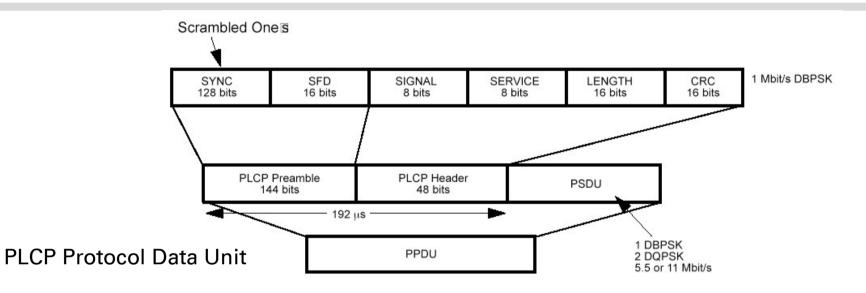
Frame Formats

Bytes:	802.11 MAC Header										
2	2		6	6	6		2	6	0	-2312	4
Frame Control	Durat ID	^{ion} Add	⁻ 1	Addr 2	Addr 3		Sequence Control	Addr 4		rame Body	CRC
Bits: 2	2	4	1	1	1	1	1	1	1	1	
Protocol Version	Туре	SubType	T D		More Frag	Retry	, Pwr Mgt	More Data	WEP	Rsvd	

- □ MAC Header format differs per Type:
 - Control Frames (several fields are omitted)
 - Management Frames
 - o Data Frames
- Includes Sequence Control Field for filtering of duplicate caused by ACK mechanism.



Physical Layer Convergence Protocol (PLCP)



- SYNC (gain setting, energy detection, antenna selection, frequency offset compensation)
- □ SFD (Start Frame Delimiter; bit synchronization)
- □ SIGNAL (rate indication; 1, 2, 5.5, 11 Mbit/s)
- □ SERVICE (reserved for future use)
- □ LENGTH (number of octets in PSDU)
- □ CRC (CCITT CRC-16, protects signal, service, length field)



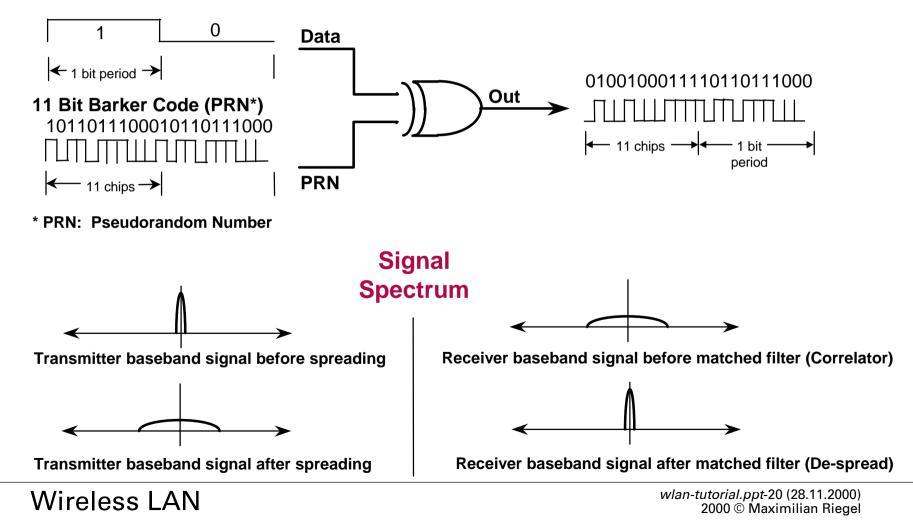
Three PHYs

- □ Frequency Hop Spread Spectrum
 - O 2.4GHz band, 1 and optional 2Mbps
 - ⇒ 2GFSK, 4GFSK (Gaussian Frequency Shift Keying)
 - 2.5 hops/sec over 79 1MHz BW channels (North America)
- Direct Sequence Spread Spectrum
 - \odot 2.4GHz band, 1 and 2Mbps
 - ⇒ DBPSK, DQPSK (Differential Binary/Quadrature Phase Shift Keying)
 - ⇒ 11 chip Barker sequence
 - O 2.4GHZ band, 5.5 and 11Mbps
 - ⇒ CCK
- Baseband IR
 - Diffused infrared, 1 and 2Mbps, 16-PPM and 4-PPM (Pulse Position Modulation)



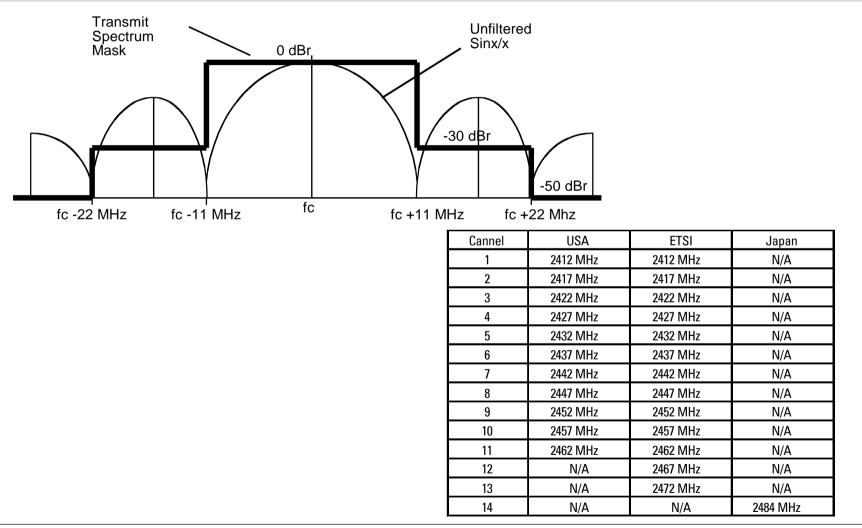
Direct Sequence Spread Spectrum

RF Energy is Spread by XOR of Data with PRN Sequence





DSSS Transmit Spectrum and Channels



wlan-tutorial.ppt-21 (28.11.2000) 2000 © Maximilian Riegel



Power Management

- □ Mobile devices are battery powered.
 - Power Management is important for mobility.
- Current LAN protocols assume stations are always ready to receive.
 - Idle receive state dominates LAN adapter power consumption over time.
- How can we power off during idle periods, yet maintain an active session?
- □ 802.11 Power Management Protocol:
 - o allows transceiver to be off as much as possible
 - o is transparent to existing protocols
 - o is flexible to support different applications
 - ⇒ possible to trade off throughput for battery life

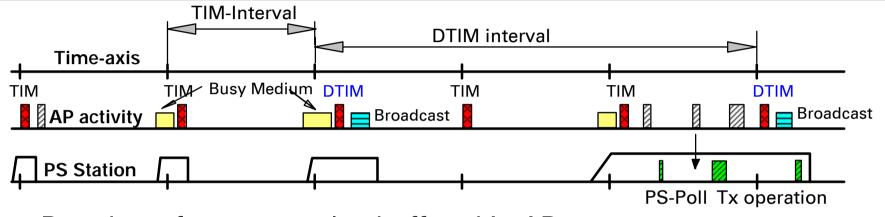


Power Management Approach

- □ Allow idle stations to go to sleep
 - $\odot\,$ station's power save mode stored in AP
- □ APs buffer packets for sleeping stations.
 - $_{\rm O}\,$ AP announces which stations have frames buffered
 - Traffic Indication Map (TIM) sent with every Beacon
- Power Saving stations wake up periodically
 - o listen for Beacons
- **TSF** assures AP and Power Save stations are synchronized
 - o stations will wake up to hear a Beacon
 - $\odot\,$ TSF timer keeps running when stations are sleeping
 - o synchronization allows extreme low power operation
- □ Independent BSS also have Power Management
 - $\odot\,$ similar in concept, distributed approach



Infrastructure Power Management



- □ Broadcast frames are also buffered in AP.
 - o all broadcasts/multicasts are buffered
 - broadcasts/multicasts are only sent after Delivery Traffic Indication Message (DTIM)
 - DTIM interval is a multiple of TIM interval
- □ Stations wake up prior to an expected DTIM.
- □ If TIM indicates frame buffered
 - o station sends PS-Poll and stays awake to receive data
 - o else station sleeps again

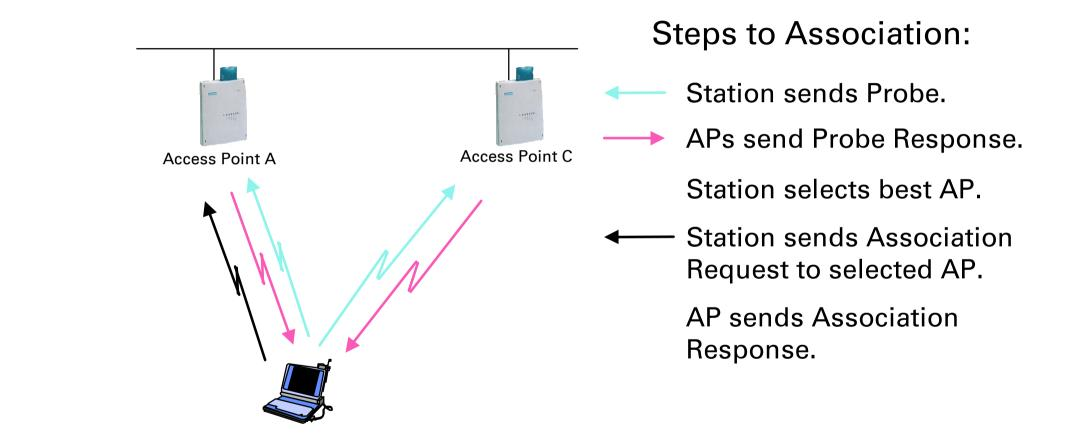


Scanning

- Scanning required for many functions.
 - o finding and joining a network
 - o finding a new AP while roaming
 - o initializing an Independent BSS (ad hoc) network
- □ 802.11 MAC uses a common mechanism for all PHY.
 - o single or multi channel
 - o passive or active scanning
- Passive Scanning
 - Find networks simply by listening for Beacons
- Active Scanning
 - o On each channel
 - ⇒ Send a Probe, Wait for a Probe Response
- Beacon or Probe Response contains information necessary to join new network.



Active Scanning Example

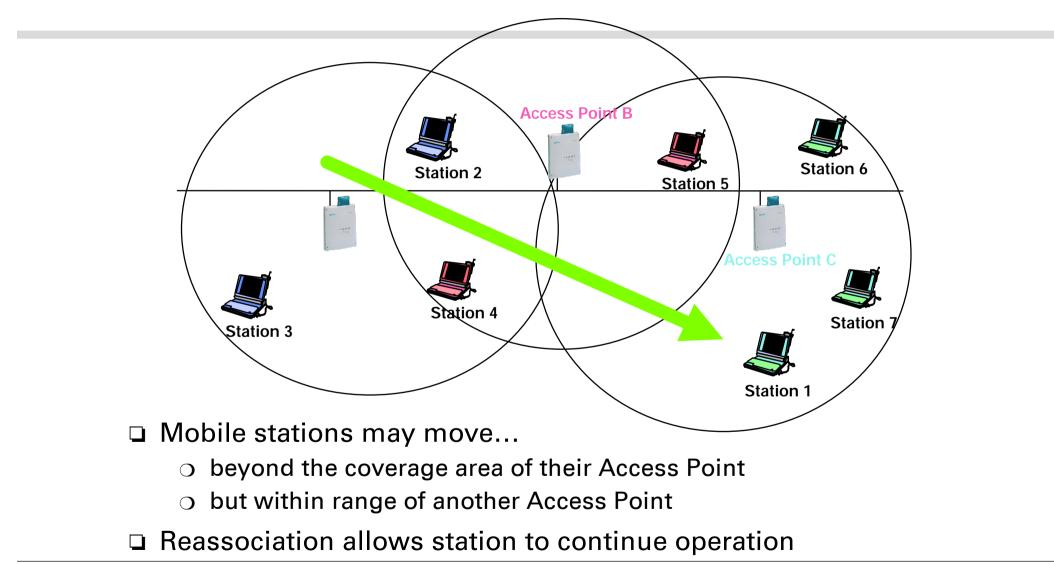


Initial connection to an Access Point

- ReAssociation follows a similar process



Roaming





Roaming Approach

- □ Station decides that link to its current AP is poor
- Station uses scanning function to find another AP
 or uses information from previous scans
- Station sends Reassociation Request to new AP
- □ If Reassociation Response is successful
 - o then station has roamed to the new AP
 - $\sigma\,$ else station scans for another AP
- □ If AP accepts Reassociation Request
 - $\odot\,$ AP indicates Reassociation to the Distribution System
 - Distribution System information is updated
 - o normally old AP is notified through Distribution System



Privacy and Access Control

- Goal of 802.11 is to provide "Wired Equivalent Privacy" (WEP)
 O Usable worldwide
- B02.11 provides for an Authentication mechanism
 - To aid in access control.
 - Has provisions for "OPEN", "Shared Key" or proprietary authentication extensions.
- □ Optional (WEP) Privacy mechanism defined by 802.11.
 - Limited for Station-to-Station traffic, so not "end to end".
 - Only implements "Confidentiality" function.
 - Uses RC4 algorithm based on:
 - ⇒ a 40 bit secret key (No Key distribution standardized)
 - ⇒ and a 24 bit IV that is send with the data.
 - ⇒ includes an ICV to allow integrity check.
 - Only payload of Data frames are encrypted.
 - ⇒ Encryption on per MPDU basis.



IEEE802.11 Architecture Overview

- One MAC supporting multiple PHYs
 - o currently Frequency Hopping, Direct Sequence and Infrared PHYs
- **u** Two configurations
 - o "Independent" (ad hoc) and "Infrastructure"
- □ CSMA/CA (collision avoidance) with optional "point coordination"

Connectionless Service

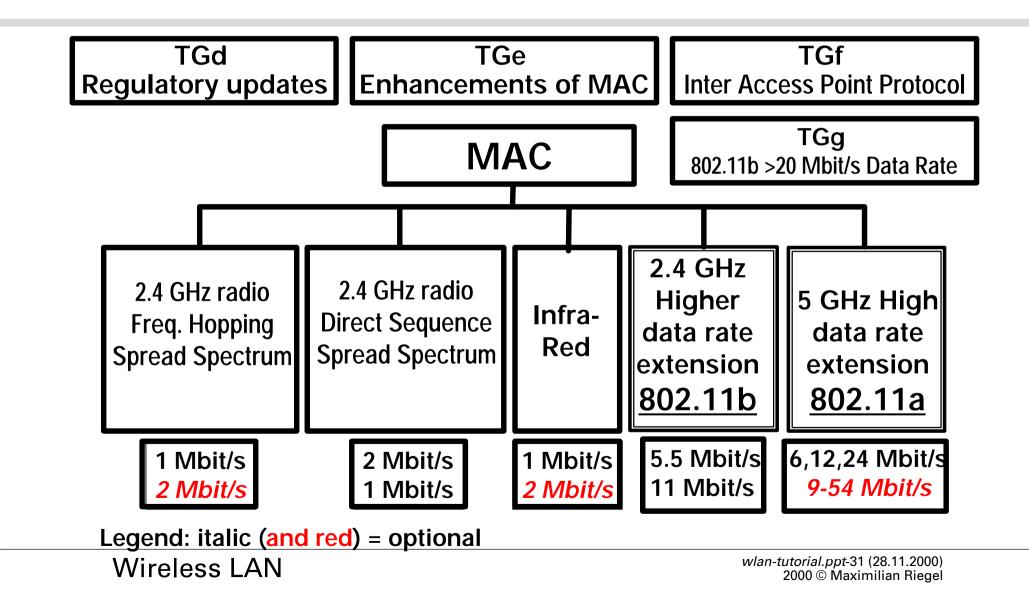
- O Transfer data on a shared medium without reservation
- o data comes in bursts
- O user waits for response, so transmit at highest speed possible
- o is the same service as used by Internet

Isochronous Service

- reserve the medium for a single connection and provide a continues stream of bits, even when not used
- works only when cells (using the same frequencies) are not overlapping.
- Robust against noise and interference (ACK)
- □ Hidden Node Problem (RTS/CTS)
- □ Mobility (Hand-over mechanism)
- □ Security (WEP)
- Power savings (Sleep intervals)



IEEE802.11 - Current and future work





Mission Statement

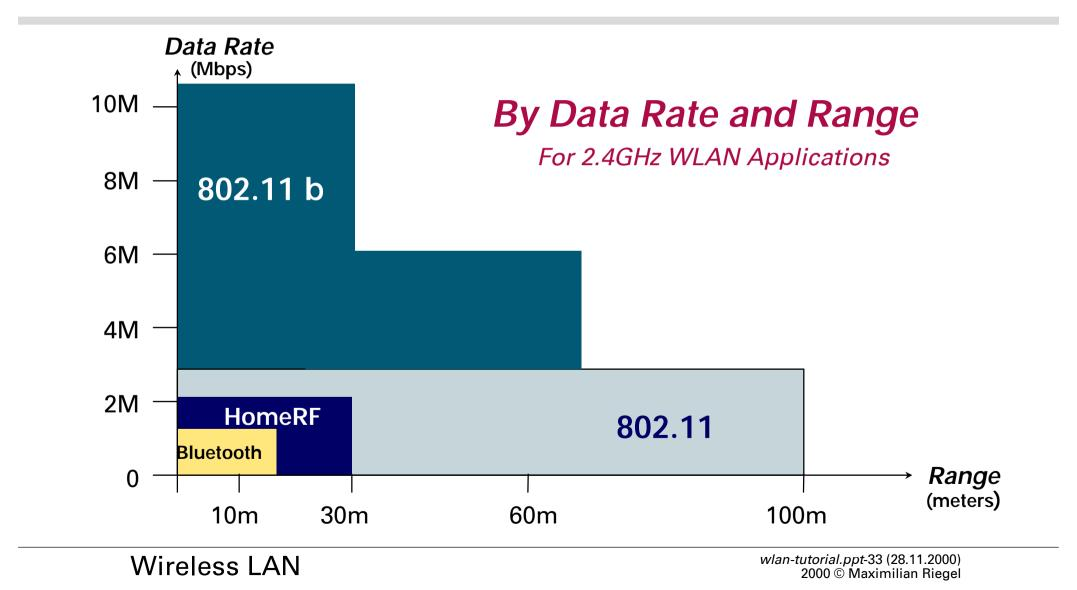
WECA's mission is to certify interoperability of Wi-Fi (IEEE 802.11b High Rate) products and to promote Wi-Fi as the global wireless LAN standard across all market segments.

Current Activities:

- Promote IEEE 802.11b HR technology in enterprise, home, and education spaces
- O One standard ---- everywhere
- □ Consortium of Over 40 companies
 - O Leading vendors
 - ⇒ WLAN equipment, PC companies, chip companies, service
 - Published compliance matrix
 - Independent test lab (SVNL)
 - Wi-Fi seal of certified interoperability



2.4 GHz Wireless LAN Standards Efforts





Bluetooth

- Backed by cellular industry
 - O Ericsson, Nokia, Intel, IBM, Toshiba
- Not a network solution
 - \odot Simple point-to-point link
 - Low data rate (sub 1Mbps)
 - o 10cm to 10m range
 - o Low power and low cost
 - o Under 802.15 standard
- Applications
 - O Wireless desktop (replaces infrared)
 - o Cell phone, cordless phone, pager
 - o Internet bridge
- □ For more data: http:// www.bluetooth.com

