WLAN Standardization

Maximilian Riegel <maximilian.riegel@icn.siemens.de>

Information and Communication



Information and Communications

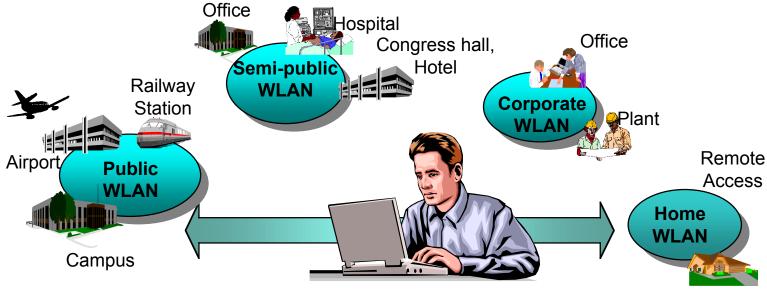
Outline

- WLAN application architecture
- IEEE802.11 standards family
 - Physical layer
 - 5 GHz considerations
 - Configurations
 - MAC layer functions
 - Power Management
 - Roaming
 - Privacy and access control
- 5 GHz Harmonization
- **WECA**
- Access control for public hot spots
- A last word about WLAN security...



WLAN has taken of...

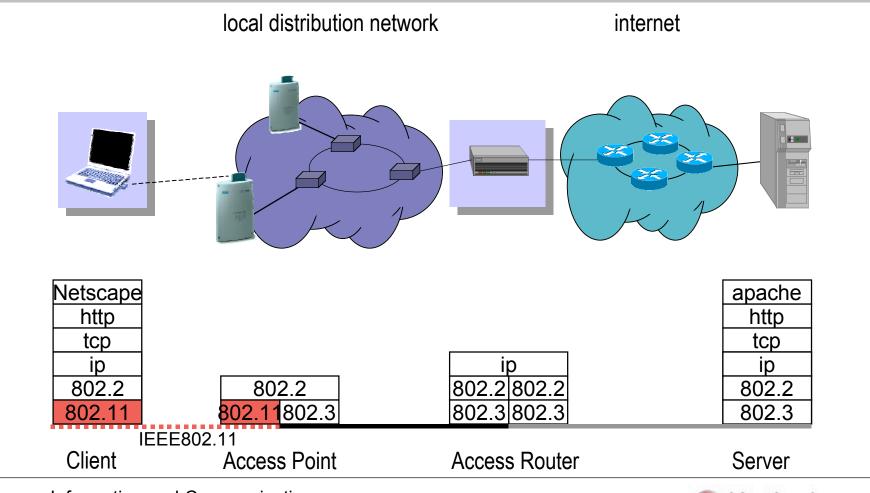
- WLAN is more than just cable replacement!
- It provides hastlefree broadband Internet access everywhere.



- Today's road worriers require access to the Internet everywhere.
- Only coverage in 'hot-spots' needed.
- IEEE802.11b meets the expectations for easyness, cost and bandwidth.



Wireless LAN IEEE802.11 Basic Architecture



Information and Communication

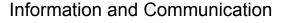


Wireless IEEE802.11 Standard



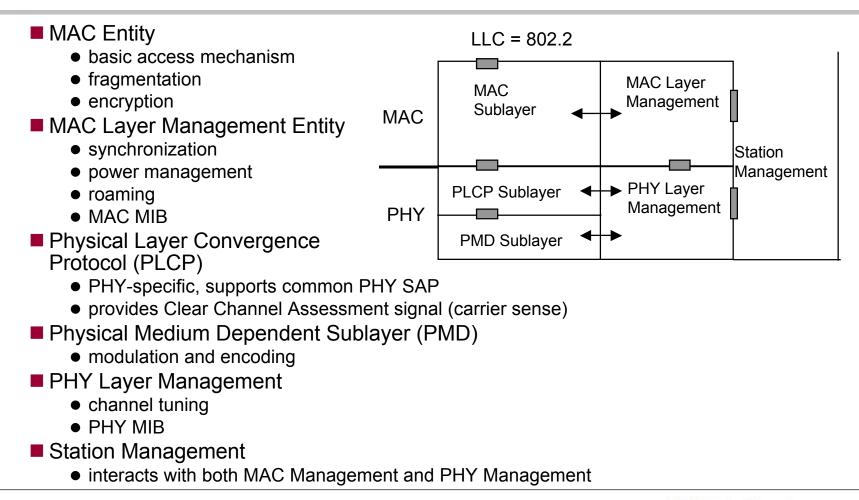
Approved June 1997 802.11b approved Sept. 1999

- Operation in the 2.4GHz ISM band
 - USA: FCC part 15.247-15.249
 - Europe: ETS 300-328
 - Japan: RCR-STD-33A
- Supports three PHY layer types: DSSS, FHSS, Infrared
- MAC layer common to all 3 PHY layers
- Supports peer-to-peer and infrastructure configurations
- High data rate extension IEEE802.11b with 11 Mbps using existing MAC layer
- IEEE802.11a for operation in the 5 GHz band using the same MAC layer with up to 54 Mbit/s





IEEE802.11 Protocol Architecture





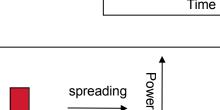
IEEE802.11 Architecture Overview

- One MAC supporting multiple PHYs
 - currently Frequency Hopping, Direct Sequence and Infrared PHYs
- Two configurations
 - "Independent" (ad hoc) and "Infrastructure"
- CSMA/CA (collision avoidance) with optional "point coordination"
- Connectionless Service
 - Transfer data on a shared medium without reservation
 - data comes in bursts
 - user waits for response, so transmit at highest speed possible
 - is the same service as used by Internet
- Isochronous Service
 - reserve the medium for a single connection and provide a continues stream of bits, even when not used
 - works only when cells (using the same frequencies) are not overlapping.
- Robust against noise and interference (ACK)
- Hidden Node Problem (RTS/CTS)
- Mobility (Hand-over mechanism)
- Power savings (Sleep intervals)
- Security (WEP)

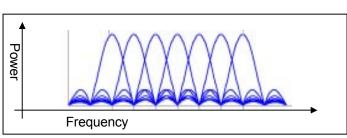


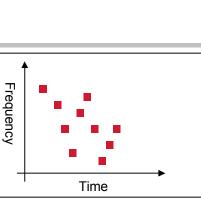
IEEE 802.11 – 2.4 & 5 GHz Physical Layers

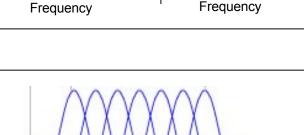
- Baseband IR, 1 and 2Mbps, 16-PPM and 4-PPM
- 2.4 GHz Frequency Hopping Spread Spectrum
 - 2/4 FSK with 1/2 Mbps
 - 79 non overlapping frequencies of 1 MHz width (US)
- 2.4 GHz Direct Sequence Spread Spectrum
 - DBPSK/DQPSK with 1/2 Mbps
 - Spreading with 11 Bit barker Code
 - 11/13 channels in the 2.4 GHz band
- 2.4 GHz High Rate DSSS Ext. (802.11b)
 - CCK/DQPSK with 5.5/11 Mbps
- 5 GHz OFDM PHY (802.11a)
 - Basic parameters identical to HiperLAN2 PHY
 - European regulatory issues unsolved



Power



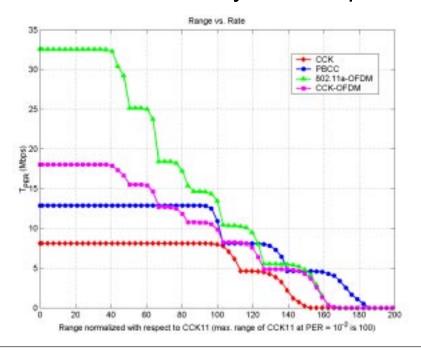






Upcoming IEEE802.11g Further Speed Extension for the 2.4GHz Band

- PBCC proposal for 22 Mbit/s from Texas Instruments
- CCK-OFDM proposal for up to 54 Mbit/s from Intersil
- Selection process showed only a 55:45 majority for CCK-OFDM; >75 % necessary for acceptance as IEEE standard.



Range vs. throughput rate comparison of

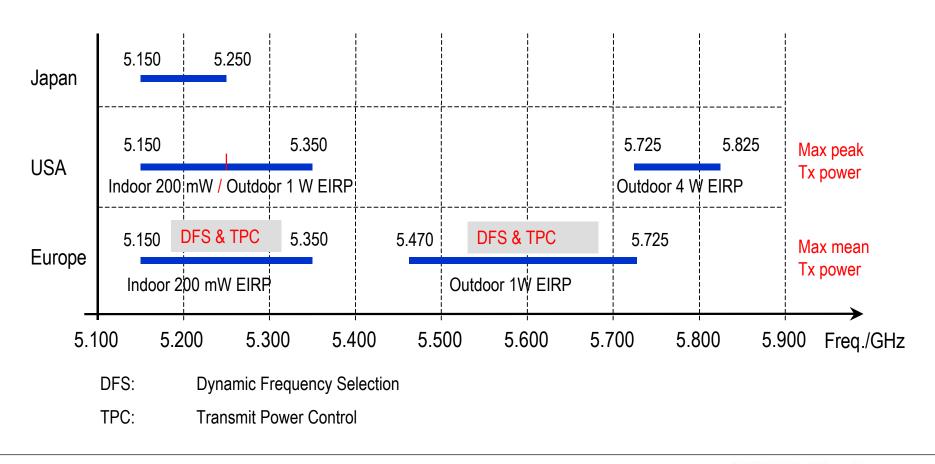
- CCK (802.11b),
- PBCC,
- OFDM(802.11a),
- CCK-OFDM

(Batra, Shoemake; **Texas Instruments:** Doc: 11-01-286r2)

Information and Communication



Spectrum Designation in the 5 GHz range

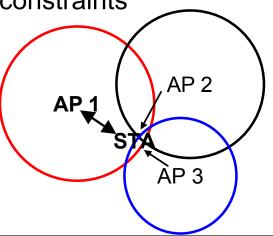




IEEE802.11h

Upcoming Spectrum and Transmit Power Management

- TPC (Transmission power control)
 - supports interference minimisation, power consumption reduction, range control and link robustness.
 - TPC procedures include:
 - AP's define and communicate regulatory and local transmit power constraints
 - Stations select transmit powers for each frame according to local and regulatory constraints
- DFS (Dynamic Frequency Selection)
 - AP's make the decision
 - STA's provide detailed reports about spectrum usage at their locations.





Information and Communication


When will 5 GHz WLANs come...

- IEEE802.11b (2.4 GHz) is now taking over the market.
- There are developments to enhance IEEE802.11b for
 - more bandwidth (up to 54 Mbit/s)
 - QoS (despite many applications do not need QoS at all)
 - network issues (access control and handover).
- 5 GHz systems will be used when the 2.4 GHz ISM band will become too overcrowded to provide sufficient service.
 - TCP/IP based applications are usually very resilient against 'error proune' networks.
- Issues of 5 GHz systems:
 - Cost: 5 GHz is more expensive than 2.4 GHz
 - Power: 7dB more transmission power for same distance
 - Compatibility to IEEE802.11b/g necessary





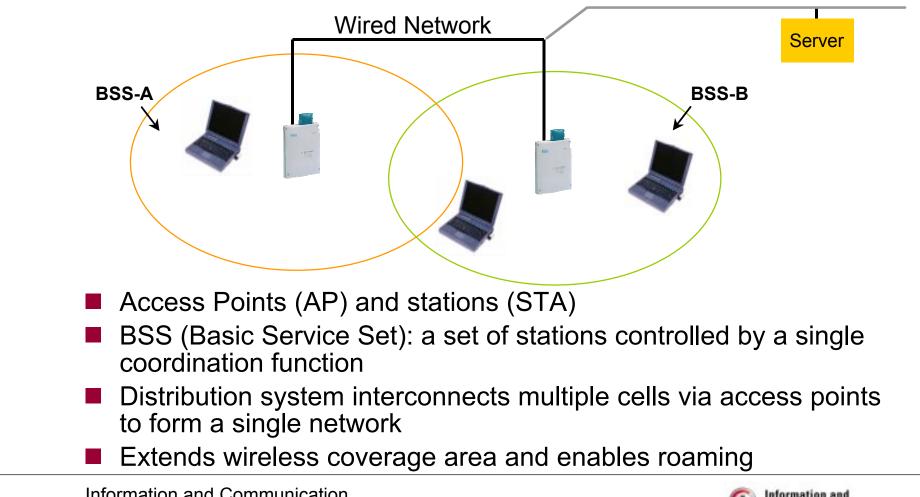
IEEE802.11 Ad Hoc Mode



- Independent networking
 - Use Distributed Coordination Function (DCF)
 - Forms a Basic Service Set (BSS)
 - Direct communication between stations
 - Coverage area limited by the range of individual stations



IEEE802.11 Infrastructure Mode

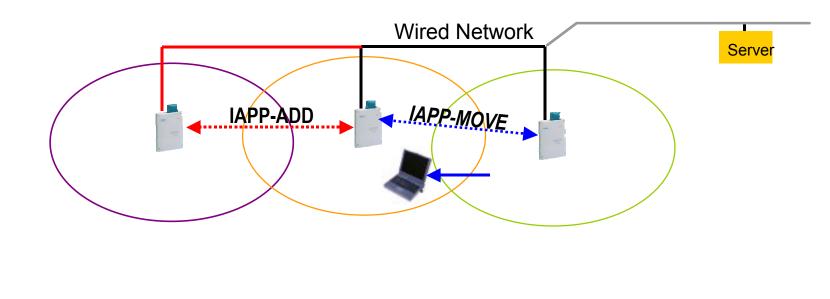




IEEE802.11f

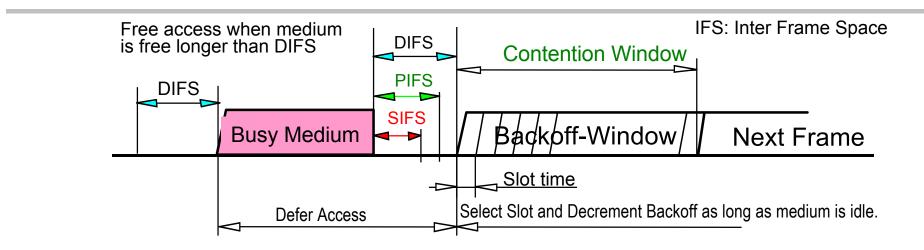
Upcoming Inter-Access Point Protocol (IAPP) across Distribution Systems

- IAPP defines procedures for
 - automatic configuration of additional access points
 - context transfer between APs when stations move



Information and Communications

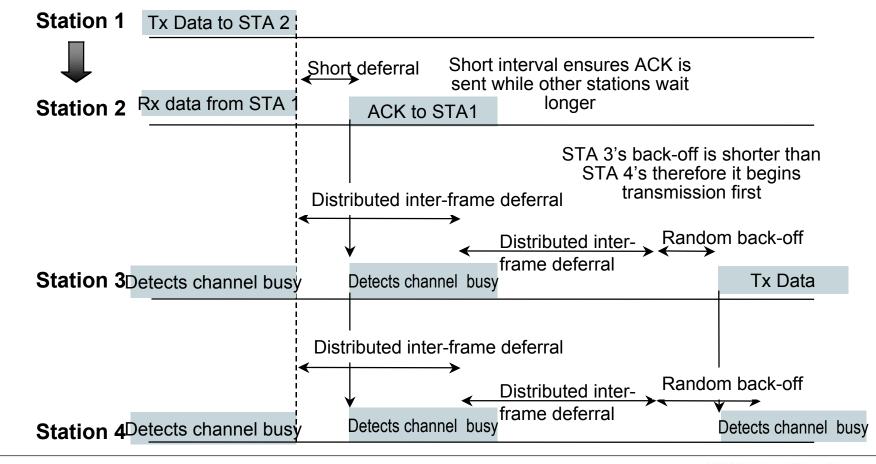
CSMA/CA Explained



- Reduce collision probability where mostly needed.
 - Stations are waiting for medium to become free.
 - Select Random Backoff after a Defer, resolving contention to avoid collisions.
- Efficient Backoff algorithm stable at high loads.
 - Exponential Backoff window increases for retransmissions.
 - Backoff timer elapses only when medium is idle.
- Implement different fixed priority levels



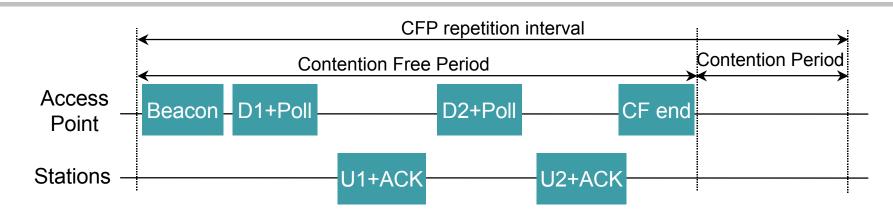
IEEE802.11 Distributed Coordination Function (DCF)



Information and Communication



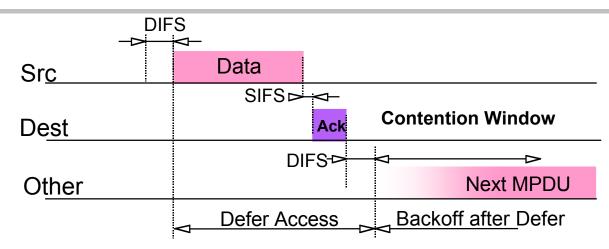
IEEE802.11 Point Coordination Function (PCF)



- Optional PCF mode provides alternating contention free and contention operation under the control of the access point
- The access point polls stations for data during contention free period
- Network Allocation Vector (NAV) defers the contention traffic until reset by the last PCF transfer
- PCF and DCF networks will defer to each other
- PCF improves the quality of service for time bounded data



CSMA/CA + ACK protocol

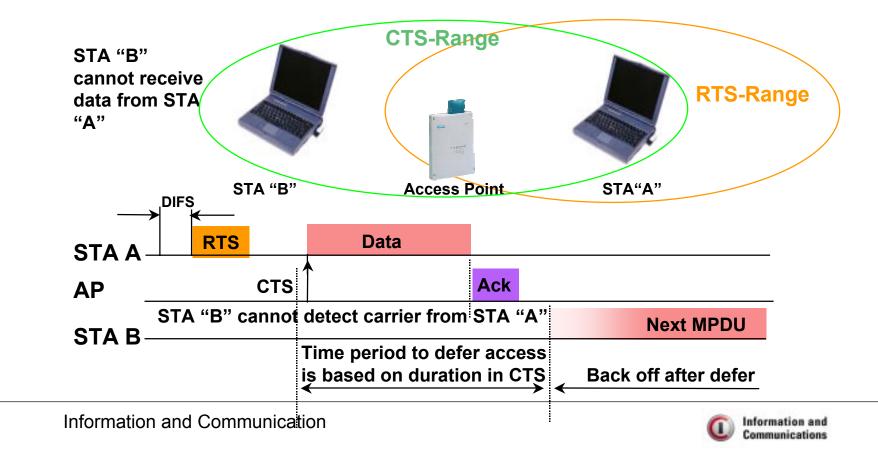


- Defer access based on Carrier Sense.
 - CCA from PHY and Virtual Carrier Sense state.
- Direct access when medium is sensed free longer then DIFS, otherwise defer and backoff.
- Receiver of directed frames to return an ACK immediately when CRC correct.
 - When no ACK received then retransmit frame after a random backoff (up to maximum limit).



"Hidden Node" Provisions

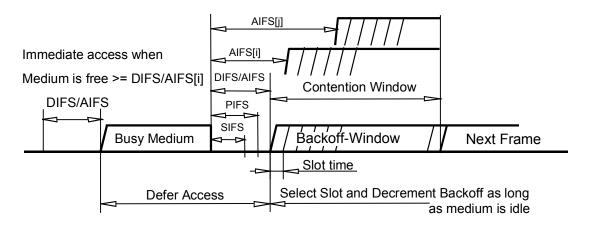
Problem – Stations contending for the medium do not *Hear* each other Solution – Optional use of the *Duration* field in RTS and CTS frames with AP



IEEE802.11e

Upcoming Medium Access Control Enhancements for Quality of Service

- EDCF (Enhanced Distributed Coordination Function)
 - differentiated DCF access to the wireless medium for prioritized traffic categories (8 different traffic categories)
 - output queue competes for TxOPs using EDCF wherein
 - the minimum specified idle duration time is a distinct value
 - the contention window is a variable window
 - lower priority queues defer to higher priority queues





IEEE802.11e

Upcoming Medium Access Control Enhancements for Quality of Service

- HCF (Hybrid coordination function)
 - only usable in infrastructure QoS network configurations (QBSS).
 - allow a uniform set of frame exchange sequences to be used during both the contention period (CP) and contention free period (CFP)
 - uses a QoS-aware point coordinator, called a hybrid coordinator (HC)
 - by default collocated with the enhanced access point (EAP)
 - uses the point coordinator's higher priority to allocate transmission opportunities (TxOPs) to stations
 - provides limited-duration contention free bursts (CFBs) to transfer QoS data.
 - meets predefined service rate, delay and/or jitter requirements of particular traffic flows.
 - QoS traffic from the EAP/HC can be based on the HC's QBSS-wide knowledge of the traffic

 - "Quite complex method still under definition"

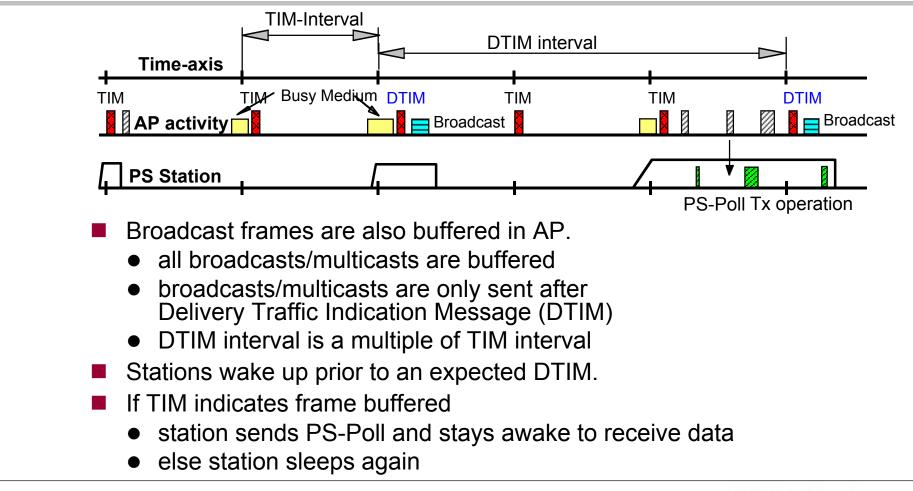


Power Management Approach

- Allow idle stations to go to sleep
 - station's power save mode stored in AP
- APs buffer packets for sleeping stations.
 - AP announces which stations have frames buffered
 - Traffic Indication Map (TIM) sent with every Beacon
- Power Saving stations wake up periodically
 - listen for Beacons
- TSF assures AP and Power Save stations are synchronized
 - stations will wake up to hear a Beacon
 - TSF timer keeps running when stations are sleeping
 - synchronization allows extreme low power operation
- Independent BSS also have Power Management
 - similar in concept, distributed approach



Infrastructure Power Management



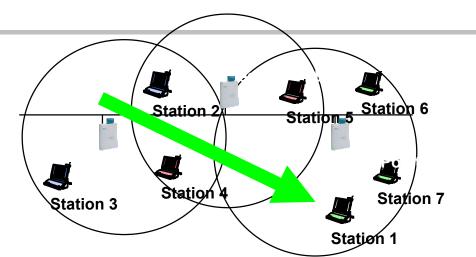


Roaming Approach

- Station decides that link to its current AP is poor
- Station uses scanning function to find another AP
 - or uses information from previous scans
- Station sends Reassociation Request to new AP



- then station has roamed to the new AP
- else station scans for another AP
- If AP accepts Reassociation Request
 - AP indicates Reassociation to the Distribution System
 - Distribution System information is updated
 - normally old AP is notified through Distribution System







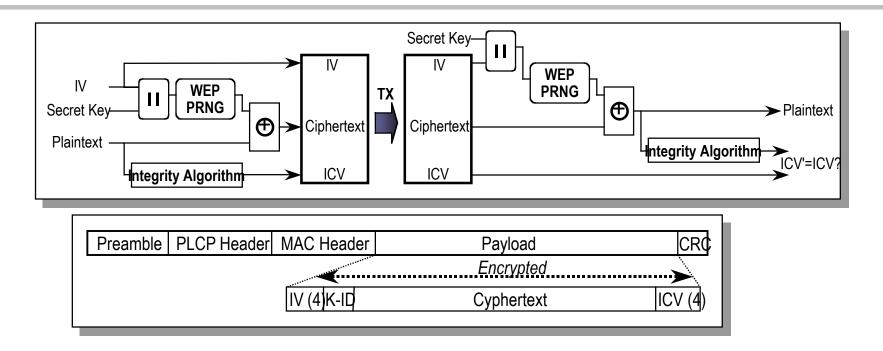
IEEE802.11 privacy and access control

- Goal of 802.11 is to provide "Wired Equivalent Privacy" (WEP)
 - Usable worldwide
- 802.11 provides for an authentication mechanism
 - To aid in access control.
 - Has provisions for "OPEN", "Shared Key" or proprietary authentication extensions.
- Shared key authentication is based on WEP privacy mechanism
 - Limited for station-to-station traffic, so not "end to end".
 - Uses RC4 algorithm based on:
 - a 40 bit secret key
 - and a 24 bit IV that is send with the data.
 - includes an ICV to allow integrity check.





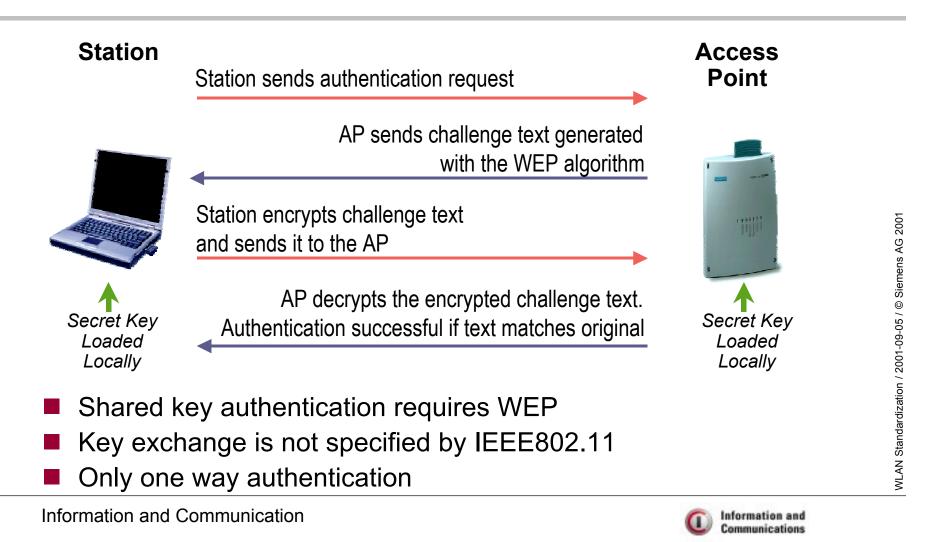
WEP privacy mechanism



- WEP bit in Frame Control Field indicates WEP used.
 - Each frame can have a new IV, or IV can be reused for a limited time.



Shared key authentication



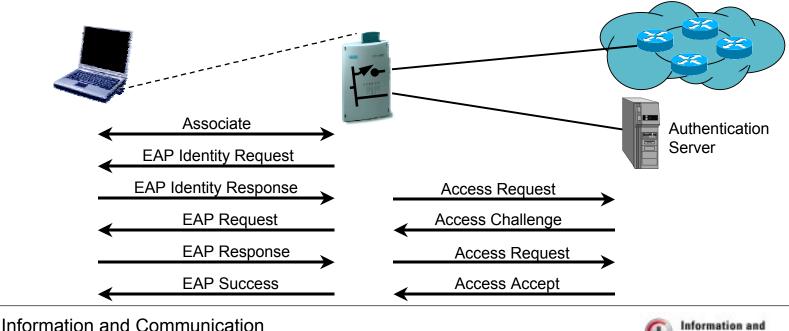
Shortcomings of plain WEP security

- WEP unsecure at any key length
 - IV space too small, lack of IV replay protection
 - known plaintext attacks
- No user authentication
 - Only NICs are authenticated
- No mutual authentication
 - Only station is authenticated against access point
- Missing key management protocol
 - No standardized way to change keys on the fly
 - Difficult to manage per-user keys for larger groups
- WEP is no mean to provide security for WLAN access,
 - ... but might be sufficient for casual cases.



IEEE802.11i Enhanced security

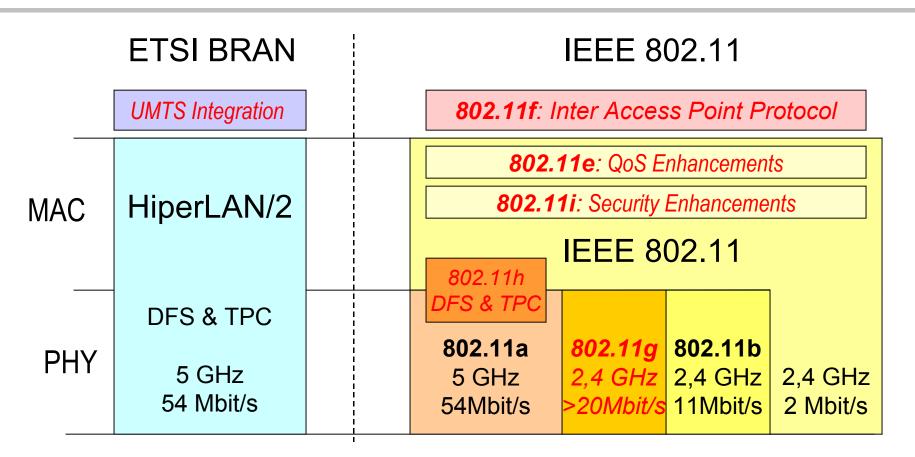
- Enhanced encryption
 - WEP2 w/ increase IV space to 128bit, key length 128bit
 - optional: Advanced Encryption Standard (AES)
- Authentication and key management by adoption of IEEE802.1X Standard for Port Based Network Access Control





Upcoming

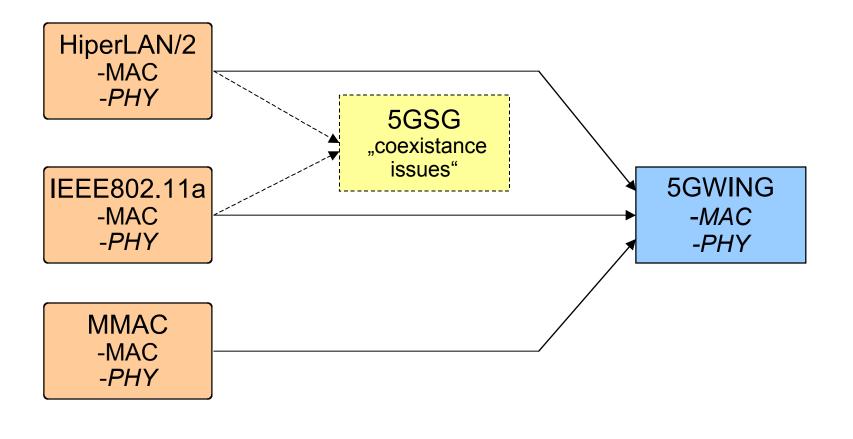
Wireless LAN Standardization



Current standardization topics



Harmonization of 5 GHz WLAN Standards





Upcoming

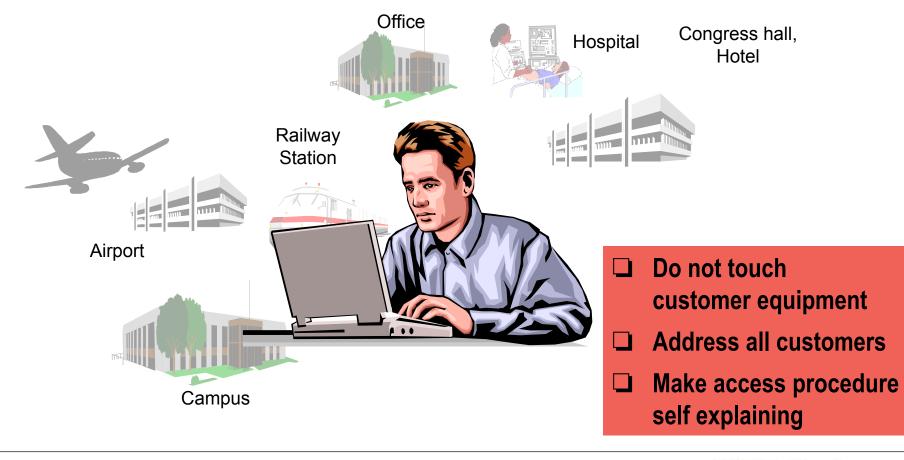


Mission

- Certify interoperability of IEEE 802.11 products
- Promote Wi-Fi[™] as the global Wireless LAN standard for home, enterprise and public applications
- Wi-Fi certification started in March 2000.
- More than 80 certified products within 1 year.
- Founding organizations: Lucent, Aironet (Cisco), 3Com, Intersil, Nokia, Symbol
- 78 member companies today.



Serving customers in public hot spots...





Probably to consider ...

How does your favorite storefront look like?

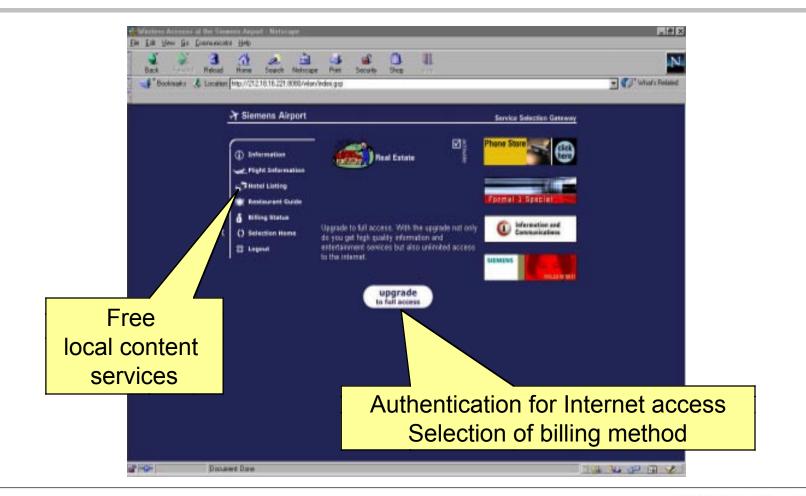


To much security might hinder your business!

Information and Communication



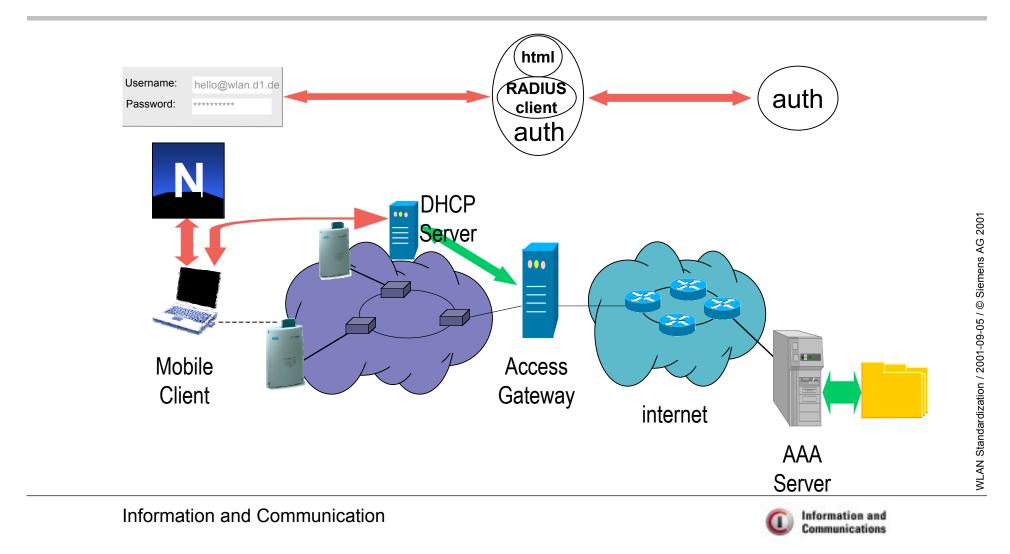
Using a web page for initial user interaction



Information and Communication

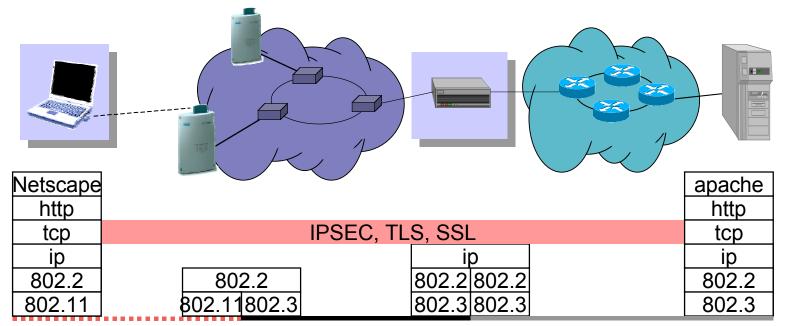


Web based authentication



A last word about WLAN security:

WEP/WEP2 is probably not sufficient in public hot-spots:



- Only VPN technologies (IPSEC, TLS, SSL) will fulfil end-to-end security requirements.
- VPN technologies might even be used in corporate networks.



The end

- Thank you for your attention.
- Questions and comments?

- Maximilian Riegel <maximilian.riegel@icn.siemens.de>
- http://www.max.franken.de

